
2008

Abbott Pakistan
Annual Report



Vision

To be a premier health care company in Pakistan.

Mission:

To deliver consistently superior products and services which contribute significantly to improve the quality of life of the consumers.

Dedicated to: • Employees • Customers • Shareholders • Suppliers • Public

We value: • Pioneering • Achieving • Caring • Enduring



2008

63

Table of Contents

Annual	Report

Abbott Pakistan

3	Company Information
6	Statistical Data
7	Directors' Report
13	Statement of Compliance with the Code of Corporate Governance
15	Review Report to the Members on Statement of Compliance with best practices of Code of Corporate Governance
16	Auditors' Report to the Members
17	Financial Report
18	Balance Sheet
20	Profit and Loss Account
21	Cash Flow Statement
22	Statement of Changes in Equity
23	Notes to the Financial Statements
58	Pattern of Shareholding
59	Categories of Shareholders



2008
Annual Report Abbott Pakistan

Company Information

Board of Directors




Munir A. Shaikh, Chairman




Asif Jooma, Chief Executive



Angelo Kondes, Director



Kamran Y. Mirza, Director



Sadi Syed, Alternate Director



Shamim A. Khan, Director



Imran A. Halai, Director



Company Information

Audit Committee

Shamim Ahmed Khan (Chairman)

Munir A. Shaikh

Kamran Y. Mirza

Imran A. Halai

Siraj Lawai (Chief Internal Auditor by invitation)

Syed Anis Ahmed (CFO by invitation)

Human Resource Committee

Munir A. Shaikh (Chairman)

Asif Jooma

Shamim Ahmed Khan

Share Transfer Committee

Asif Jooma (Chairman)

Sadi Syed (Alternate Director to Thomas C. Freyman)

Banking Committee

Munir A. Shaikh (Chairman)

Asif Jooma

Sadi Syed

Company Secretary and Chief Financial Officer

Syed Anis Ahmed

Auditors

M. Yousuf Adil Saleem & Co.

Legal Advisors

Orr, Diganam & Co.

Surridge & Beecheno

Share Registrar

FAMCO Associates (Pvt) Ltd. State Life Building 2-A, 4th Floor, I.I. Chundrigar Road, Karachi, 74000

Bankers

The Royal Bank of Scotland Limited

Citibank N.A.

Deutsche Bank AG

MCB Bank Limited

National Bank of Pakistan

Standard Chartered Bank (Pakistan) Limited

HSBC Bank Middle East Limited

The Bank of Tokyo-Mitsubishi UFJ Limited

Registered Office

Opp. Radio Pakistan Transmission Centre, Hyderabad Road, Landhi, P.O. Box 7229, Karachi

Senior Management Team

Asif Jooma (Chief Executive)

Syed Anis Ahmed (Chief Financial Officer)

Sadi Syed (Operations Director)

Dr. Asif Chishti (Director Marketing & Strategy)

Dr. Farrukh Hafeez (Director Quality Assurance)

Habib Ahmed (Head of Diagnostic Division)

Syed Imtiazuddin (Head of Diabetes Care Division)

Dr. Arshad Ahmed (Medical Director)

Seema Khan (Regulatory Director)

Athar Noman Khan (Materials Management Director)





Statistical Data

SIX YEARS AT A	A GLANCE
----------------	----------

RUPEES IN MILLIONS							
Financial Position	2008	2007	2006	2005	2004	2003	
Shareholders' Equity	3,569	3,689	4,242	3,412	2,790	2,326	
Total Assets	5,016	4,681	5,035	4,129	3,369	2,958	
Financial Performance							
Sales (Net)	7,059	6,546	5,888	5,176	4,598	4,277	
Operating Profit	548	1,747	1,444	1,369	1,083	834	
Profit before Taxation	545	1,744	1,440	1,366	1,080	818	
Profit after Taxation	344	1,185	1,000	962	747	526	
Earnings Per Share (Restated)-Rupees	3.51	12.10	10.21	9.83	7.63	5.38	
Dividend Distribution							
Cash	490	1,762	294	340	312	236	
Stock	-	-	163	136	113	94	
Total	490	1,762	457	476	425	330	
Share Price (Rupees)	110	207	144	182	162	94	
Issued Shares (Nos)	97,900,302	97,900,302	97,900,302	67,986,321	56,655,268	47,212,723	
Market Capitalization	10,769	20,265	14,098	12,374	9,178	4,438	
Head Count (Nos)	1,364	1,350	1,379	1,403	1,415	1,451	



2008
Annual Report Abbott Pakistan

Directors' Report



Directors' Report

The Directors take pleasure in presenting their Report together with the audited financial statements of the Company for the year ended 30th November 2008.

Financial Performance

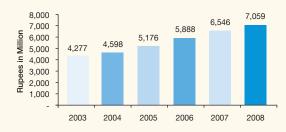
Net sales for the year registered an increase of 8% over prior year. Gross profit, as a percentage to sales was 30% compared to 41% last year. The decrease is primarily due to depreciation of Pak Rupee, increase in international prices of raw materials, domestic inflation and actuarial loss on Pension Fund.

The Company operates an approved funded pension scheme. The fund as per allowed limits invests in a portfolio of approved investments. Prices of equities fell considerably during 2008, resulting in actuarial loss of Rs. 693 million. This loss has been allocated respectively to Cost of Goods Sold, Selling, Distribution and Administrative expenses.

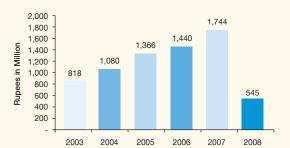
Profit After Tax for the year was Rs. 344 million while Earnings Per Share for the year were recorded as Rs. 3.51 per share (2007: Rs. 12.10 per share).

Your Directors are pleased to announce a final Cash dividend of 30% (Rs. 3.00 per share), which is in addition to an interim cash dividend of 20% (Rs. 2.00 per share) that has already been paid to the shareholders during 2008.

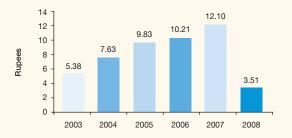
Sales Revenue (Excluding Toll Manufacturing)



Profit Before Taxation



Earnings Per Share (Restated)



Sales and Marketing

Pharmaceutical sales increased by 6% mainly driven by volume.

Nutritional sales posted 3% growth over last year. Sales volume was adversely impacted following the imposition of regulatory duty and increase in customs duty on Nutritional products. Other segment which consists of General Health Care (GHC), Diagnostic and Diabetes Care grew by 40% over prior year.

Manufacturing

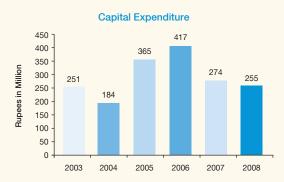
Abbott Pakistan manufactures about 160 different products (tablets / oral liquid / injections / creams / consumer products) for local and export markets. In addition, certain products are manufactured for third parties under contractual toll manufacturing arrangements.

Increasing cost of gas, electricity and materials was partly offset by emphasis on automation and continued improvement in efficiency and productivity. As part of the manufacturing excellence program, training was provided to manufacturing staff on application of Lean / Six Sigma tools.

Capital Expenditure

The second phase of the plant expansion and upgrading is underway with expected completion by 2011. This will increase the manufacturing capacity of creams, ointments and overall liquids.

During the year, a total of Rs. 255 million was spent on various capital projects and equipments.



Environment, Health and Safety

Your Company places significant emphasis on all aspects of Environment, Health and Safety. During the year, the Company operated 4.3 million man-hours without any significant incident. A successful EHS audit was completed in April 2008 with no significant observations.

The Company has installed solar energy modules as part of its commitment to conserve natural resources. This pilot project is the first of its kind

in the Pharmaceutical industry. It is a 600W solar light panel, with generating capacity of 3,784 KW-hours per year. The project has resulted in substantial reduction of carbon dioxide emission.

Human Resources

In 2008, Abbott Pakistan continued to strengthen its human capital and enhance the capability of its employees. Policies were both introduced and streamlined to reflect the Company's core values, PACE-Pioneering, Achieving, Caring and Enduring. This helped in retaining and attracting quality talent in an increasingly competitive environment.

During the year, Abbott Pakistan's employees attended a variety of internal and external training programs and workshops.

Identification of Key Talent through formalization of leadership profiles and succession planning process were carried out during the year.

A culture survey was carried out near the end of the year with a view to obtain employees' views on Abbott values and core competencies.

The management finalized the Union Agreement and relations with the Collective Bargaining Agent (CBA) remained cordial and industrial peace prevailed throughout the year.

The total staff strength at the year-end was 1,364.

All efforts were directed towards fulfillment of Abbott values i.e. Pioneering, Achieving, Caring and Enduring for safe working environment, people development, customer satisfaction and meeting all stakeholders expectations.




Corporate Social Responsibility

Abbott is a diversified health care company devoted to the manufacture and marketing of Pharmaceutical, Nutritional and Medical products.

Caring being one of our Core Values, is all about making a difference in people's lives. Abbott Pakistan has contributed to improving lives for more than half a century, while strengthening the company and its communities for future generations.

Your Company has been supporting The Citizens Foundation in running a primary school at Quaidabad, Karachi since 2005. This contribution has assisted in providing quality education to less privileged children of Quaidabad, approximately 700 students are enrolled and receiving quality education.



Abbott is also engaged with the Kidney Centre in the (Support Life-Sponsor a Patient), program, under which comprehensive treatment is being provided to dialysis patients.

Furthermore, your Company donated medicines and Nutritional products to numerous Charity organizations throughout the year such as the Thalassemia Society and Ahsaas Trust.

The Clara Abbott Scholarship Program is dedicated to helping Abbott employees' families in providing scholarship assistance for college level education for the children of serving employees. In addition, the Clara Abbott Foundation (which is a not-for-profit organization) provides financial assistance to employees' families to cope with family crisis, natural disasters, medical bills and special children needs.

Board Changes

Mr. Aamer M. Malik resigned from the Board with effect from July 1st, 2008 and in his place Mr. Angelo Kondes was appointed as a Director of the Company with effect from July 18th, 2008 for the remainder of the term ending on March 24th, 2011.

Future Outlook

The increasing trend in imported raw material costs, coupled with the rupee devaluation and double-digit domestic inflation, are affecting the profitability of your Company. While, the pharmaceutical industry continues to demand from the government a mutually acceptable pricing mechanism for pharmaceutical products, your Company is investing in cost improvement initiatives and product portfolio optimization to offset the impact of inflation / devaluation.

Auditors

The present Auditors M/s M. Yousuf Adil Saleem & Co. Chartered Accountants, retires and being eligible, offers themselves for re-appointment. The Board of Directors endorses recommendation of the Audit Committee for their re-appointment as auditors of the Company for the financial year ending November 30th, 2009.

Pattern of Shareholding

A statement showing the pattern of shareholding in the Company and additional information as at November 30th, 2008 is given on page 58.

Abbott Asia Investment Limited, UK continues to hold 77.9% shares. The ultimate holding Company is Abbott International LLC, USA.

The Directors, CEO, CFO, Company Secretary and their spouses and minor children did not carry out any transaction in the shares of the Company during the year.

Compliance with the Code of Corporate Governance

As required by the Code of Corporate Governance dated March 28, 2002, the Directors are pleased to state as follows:

- The financial statements, prepared by the management of the Company, present fairly its state of affairs, the results of its operations, cash flows and changes in equity.
- Proper books of account of the Company have been maintained.
- Appropriate Accounting policies have been consistently applied in preparation of financial statements, except for changes arising from interpretations or amendments of applicable accounting standards. Accounting estimates are based on reasonable and prudent judgment.
- International Accounting Standards, as applicable in Pakistan, have been followed in preparation of financial statements and any departure there from has been adequately disclosed.

- The Company maintains a sound internal control system, which gives reasonable assurance against material misstatement or loss. The internal control system is regularly reviewed.
- There are no doubts upon the Company's ability to continue as a going concern.
- There has been no departure from the best practices of corporate governance, as detailed in the Listing Regulations.
- Key operating and financial data for the last six years is summarized on page 6.
- Outstanding taxes, statutory charges and duties, if any, have been duly disclosed in the Financial Statements.
- Significant deviations, from last year in the operating results of the Company have been highlighted and explained.
- The value of investments made by the staff retirement funds as per their respective audited financial statements are as follows:

Value (Rs. millions)

- ALPL Pension Fund 1,363 (Based on Year Ended November 30, 2007)
- ALPL Provident Fund 449 (Based on Year Ended November 30, 2008)
- During the year, four meetings of the Board of Directors were held. Attendance by each Director/CFO/Company Secretary was as follows:



Number of Board Meetings Attended

Mr. Munir A. Shaikh 3 1. 2. Mr. Asif Jooma 4 Mr. Kamran Y. Mirza 3 Mr. Aamer M. Malik* 2 4. Mr. Angelo Kondes** 0 6. Mr. Sadi Syed (Alternate to Thomas C. Freyman) 4 7. 0 Mr. Thomas C. Freyman (Alternate - Sadi Syed) Mr. Imran A. Halai 8. 2 9. Mr. Shamim Ahmed Khan 4 10. Mr. Aamer M. Malik / Syed Anis Ahmed (CFO) 4 11. Mr. Abdul Razzak Fathani (Company Secretary)*** 1 12. Ms. Saima Khan (Company Secretary)**** 2 Syed Anis Ahmed (Company Secretary)***** Mr. Malik Saadatullah (Company Secretary)******

Name of Directors/CFO/Company Secretary

Acknowledgments

The Board of Directors' would like to take this opportunity to express appreciation and thank all employees for their commitment, loyalty and hard work. We also acknowledge the support and cooperation received from our esteemed customers, suppliers, bankers and stakeholders.

Munir A. Shaikh

Chairman

^{*} Resigned from the Board w.e.f. July 1st, 2008

^{**} Appointed to the board w.e.f. July 18th, 2008

^{***} Retired from the Company w.e.f. February 29th, 2008

^{****} Appointed as Company Secretary w.e.f. February 29th, 2008 and resigned on August 26th, 2008

^{*****} Appointed as Company Secretary w.e.f. August 26th 2008 and vacated the position on December 11th, 2008

^{******} Appointed as Company Secretary w.e.f. December 11th, 2008



Statement of Compliance with the Code of Corporate Governance

This statement is being presented to comply with the Code of Corporate Governance contained in Regulation No. 37 of the Karachi Stock Exchange, Chapter XIII of the Listing Regulations of Lahore Stock Exchange and Chapter XI of Islamabad Stock Exchange for the purpose of establishing a framework of good governance, whereby a listed company is managed in compliance with the best practices of corporate governance.

The Company has applied the principles contained in the Code in the following manner:

- The Company encourages representation of independent non-executive Directors and Directors representing minority interests on its Board of Directors. At present, the Board includes three independent non-executive Directors including two Directors representing the minority shareholders.
- 2. The Directors have confirmed that none of them is serving as a director in more than ten listed companies, including this Company.
- 3. All the resident Directors of the Company are registered as taxpayers and none of them has defaulted in payment of any loan to a banking company, a Development Financial Institution or a Non-banking Financial Institution. None of the resident Directors are a member of the stock exchanges on which the Company's shares are listed.
- 4. One casual vacancy occurred in the Board during the financial year ended November 30, 2008, which was filled up within 30 days.
- 5. The Company has adopted a Code of Business Conduct, which has been circulated and signed by all the Directors and employees of the Company. In addition, the Company has prepared and fully implemented an Ethics Compliance Program under which a number of core policies have been prepared to cover various facets of business practices.
- 6. The Company has developed a vision / mission statement, overall corporate strategy and significant policies of the Company. A complete record of particulars of significant policies along with the dates on which they were approved or amended has been maintained.
- 7. All the powers of the Board have been duly exercised and decisions on material transactions taken by the Board.
- 8. The meetings of the Board were presided over by the Chairman and, in his absence, by a director elected by the Board for this purpose. The Board met at least once in every quarter. Written notices of the Board meetings, along with agenda and working papers, were circulated at least seven days before the meetings. The minutes of the meetings were appropriately recorded and circulated in time.
- The Board has approved the appointment of Manager Internal Audit, Chief Financial Officer and Company Secretary, including their remuneration and terms and conditions of employment as determined by the Chief Executive.
- 10. The company arranges orientation courses for its Directors.
- The Directors' report for this year has been prepared in compliance with the requirements 11. of the Code and fully describes the salient matters required to be disclosed.



- 12. The financial statements of the Company were duly endorsed by the Chief Executive and Chief Financial Officer, before approval by the Board.
- 13. The Directors, Chief Executive and Executives do not hold any interest in the shares of the Company other than that disclosed in the pattern of shareholding.
- 14. The Company has complied with all the corporate and financial reporting requirements of the Code.
- The Board has formed an Audit Committee, It comprises four members all of whom are 15. non-executive Directors. The Board has also formed a Human Resource Committee, comprising two non-executive and one executive Director. In addition, the Board has formed a Share Transfer Committee and a Banking Committee.
- 16. The meetings of the Audit Committee were held at least once every quarter prior to approval of the quarterly, half yearly and final results of the Company and as required by the Code. The terms of reference of the Committee have been formed and advised to the Committee for compliance.
- The Board has set-up an effective in-house Internal Audit function. In addition, the Board 17. has made arrangements for periodic internal audits by an independent firm of Chartered Accountants; last such audit was conducted in the year 2007 with satisfactory rating. Both the firm and the in-house internal audit staff are conversant with the policies and procedures of the Company.
- 18. The statutory auditors of the Company have confirmed that they have been given a satisfactory rating under the quality control review program of the Institute of Chartered Accountants of Pakistan, that they or any of the partners of the firm, their spouses and minor children do not hold shares of the Company and that the firm and all its partners are in compliance with International Federation of Accountants (IFAC) guidelines on code of ethics as adopted by the Institute of Chartered Accountants of Pakistan.
- 19. The statutory auditors or the persons associated with them have not been appointed to provide other services except in accordance with the Listing Regulations and the auditors have confirmed that they have observed IFAC guidelines in this regard.
- 20. We confirm that all other material principles contained in the Code have been complied with.

By Order of the Board

Munir A. Shaikh Chairman



Review Report to the Members on Statement of Compliance with Best Practices of Code of Corporate Governance



Web: www.deloitte.com

We have reviewed the Statement of Compliance with the best practices contained in the Code of Corporate Governance prepared by the Board of Directors of ABBOTT LABORATORIES (PAKISTAN) LIMITED to comply with the Listing Regulation No. 37 of the Karachi Stock Exchange, Chapter XIII of the Lahore Stock Exchange and Chapter XI of the Islamabad Stock Exchange where the Company is listed.

The responsibility for compliance with the Code of Corporate Governance is that of the Board of Directors of the Company. Our responsibility is to review, to the extent where such compliance can be objectively verified, whether the Statement of Compliance reflects the status of the company's compliance with the provisions of the Code of Corporate Governance and report if it does not. A review is limited primarily to inquiries of the company personnel and review of various documents prepared by the company to comply with the Code.

As part of our audit of the financial statements we are required to obtain an understanding of the accounting and internal control systems sufficient to plan the audit and develop an effective audit approach. We have not carried out any special review of the internal control system to enable us to express an opinion as to whether the Board's statement on internal control covers all controls and the effectiveness of such internal controls.

Based on our review, nothing has come to our attention, which causes us to believe that the Statement of Compliance does not appropriately reflect the company's compliance, in all material respects, with the best practices contained in the Code of Corporate Governance as applicable to the company, for the year ended November 30, 2008.

H-Your Adil Salaam & Co Chartered Accountants

Karachi





Auditors' Report to the Members

A member firm of M. Yousuf Adil Saleem & Co

Web: www.deloitte.com

We have audited the annexed balance sheet of Abbott Laboratories (Pakistan) Limited as at November 30, 2008 and the related profit and loss account, cash flow statement and statement of changes in equity together with the notes forming part thereof, for the year then ended and we state that we have obtained all the information and explanations which, to the best of our knowledge and belief, were necessary for the purposes of our audit.

It is the responsibility of the company's management to establish and maintain a system of internal control, and prepare and present the above said statements in conformity with the approved accounting standards and the requirements of the Companies Ordinance, 1984. Our responsibility is to express an opinion on these statements based on our audit.

We conducted our audit in accordance with the auditing standards as applicable in Pakistan. These standards require that we plan and perform the audit to obtain reasonable assurance about whether the above said statements are free of any material misstatement. An audit includes examining, on a test basis, evidence supporting the amounts and disclosures in the above said statements. An audit also includes assessing the accounting policies and significant estimates made by management, as well as, evaluating the overall presentation of the above said statements. We believe that our audit provides a reasonable basis for our opinion and, after due verification, we report that:

- in our opinion, proper books of account have been kept by the company as required by the Companies Ordinance, 1984;
- (b) in our opinion:
 - (i) the balance sheet and profit and loss account together with the notes thereon have been drawn up in conformity with the Companies Ordinance, 1984, and are in agreement with the books of account and are further in accordance with accounting policies consistently applied except for the change as stated in Note 2.21 with which we concur;
 - (ii) the expenditure incurred during the year was for the purpose of company's business; and
 - (iii) the business conducted, investments made and the expenditure incurred during the year were in accordance with the objects of the company;
- in our opinion and to the best of our information and according to the explanations given to us, the balance sheet, profit and loss account, cash flow statement and statement of changes in equity together with the notes forming part thereof confirm with approved accounting standards as applicable in Pakistan, and, give the information required by the Companies Ordinance, 1984, in the manner so required and respectively give a true and fair view of the state of the company's affairs as at November 30, 2008 and of the profit, its cash flows and changes in equity for the year then ended; and
- in our opinion, Zakat deductible at source under Zakat and Ushr Ordinance, 1980 (XVIII of 1980), (d)was deducted by the company and deposited in the Central Zakat Fund established under section 7 of that Ordinance.

Chartered Accountants

H-Your Adil Saleam & Co

Karachi



2008
Annual Report Abbott Pakistan

Financial Report



CHADE CADITAL AND DECEDVES	Note	2008 (Rupe	2007 Restated es '000)
SHARE CAPITAL AND RESERVES			
Authorized capital	3	2,000,000	1,000,000
Issued, subscribed and paid-up capital	4	979,003	979,003
Reserves - capital - revenue		154,777 2,434,732	130,016 2,580,254
Total Equity		3,568,512	3,689,273
NON-CURRENT LIABILITY Deferred taxation	5	100,606	110,414
CURRENT LIABILITIES			
Trade and other payables Total Liabilities	6	<u>1,346,771</u> 1,447,377	881,681 992,095
CONTINGENCIES AND COMMITMENTS	7		
TOTAL EQUITY AND LIABILITIES		5,015,889	4,681,368

The annexed notes 1 to 37 form an integral part of these financial statements.

NON-CURRENT ASSETS	Note	2008 (Rupe	2007 es '000)
FIXED ASSETS - property, plant and equipment LONG-TERM LOANS AND ADVANCES LONG-TERM DEPOSITS LONG-TERM PREPAYMENT	8	1,560,835 23,580 4,393 5,773	1,516,821 25,892 4,393 5,133
Total Non-Current Assets		1,594,581	1,552,239
CURRENT ASSETS			
Stores and spares	10	47,747	47,875
Stock-in-trade	11	1,696,200	1,363,508
Trade debts	12	139,004	128,817
Loans and advances - considered good	13	21,316	33,369
Trade deposits and short-term prepayments	14	164,785	101,988
Accrued profit		6,594	5,576
Other receivables	15	35,465	197,280
Taxation recoverable		258,708	154,598
Other financial assets	16	-	600,000
Cash and bank balances	17	1,051,489	496,118
Total Current Assets		3,421,308	3,129,129
TOTAL ASSETS		5,015,889	4,681,368

Asif Jooma Chief Executive

Sprikner Shamim Ahmed Khan Director





Profit and Loss Account for the year ended November 30, 2008

	Note	2008 (F	2007 Restated Rupees '000)
Sales - net Service fee for toll manufacturing	18	7,059,011 30,152	6,546,371 38,083
Cost of goods sold and services	19	7,089,163 4,991,510	6,584,454 3,856,736
Gross profit Selling and distribution expenses Administrative expenses	21 22	2,097,653 1,334,884 255,737	2,727,718 850,376 123,478
Other operating income Other operating charges	23 24	507,032 105,545 65,051	1,753,864 173,394 179,859
Finance cost	25	547,526 2,704	1,747,399 3,202
Profit before taxation Taxation - net	26	544,822 200,842	1,744,197 559,435
Profit for the year		343,980	1,184,762
Earnings per share - basic / diluted	27	3.51	(Rupees) Restated 12.10

The annexed notes 1 to 37 form an integral part of these financial statements.

Asif Jooma Chief Executive Ssuknow Shamim Ahmed Khan Director



Cash Flow Statement for the year ended November 30, 2008

	Note	2008	2007 Restated
		(Rup	ees '000)
CASH FLOWS FROM OPERATING ACTIVITIES Cash generated from operations Income taxes paid Long-term loans and advances - net Long-term deposits - net Long-term prepayment	28	920,370 (314,760) 2,312 - (640)	1,695,089 (351,786) (586) (999) 400
Net cash inflow from operating activities		607,282	1,342,118
CASH FLOWS FROM INVESTING ACTIVITIES Fixed capital expenditure Sale proceeds of fixed assets Income received on investments and deposits Encashment of term deposits - net Net cash inflow / (outflow) on investing activities CASH FLOWS FROM FINANCING ACTIVITIES		(255,413) 11,530 86,398 600,000 442,515	(273,902) 15,701 164,365 - (93,836)
Finance cost paid Dividends paid		(2,704) (491,722)	(3,202) (1,757,803)
Net cash outflow on financing activities		(494,426)	(1,761,005)
Net increase / (decrease) in cash and cash equivalents		555,371	(512,723)
Cash and cash equivalents at the beginning of the year		496,118	1,008,841
Cash and cash equivalents at the end of the year	29	1,051,489	496,118

The annexed notes 1 to 37 form an integral part of these financial statements.

Asif Jooma Chief Executive Shamim Ahmed Khan





Statement of Changes in Equity for the year ended November 30, 2008

		Reserves						
	Share	Capital I	Reserves	Reserves Revenue Reserves			Total	
	Capital	Reserve arising on merger	Other - (Note 2.1.4)	General Reserves	Un- appropri- ated profit	Total	Equity	
			(F	Rupees '000))			
Balance as at November 30, 2006 as previously reported	979,003	46,097	-	2,378,422	838,364	3,262,883	4,241,886	
Effect of adoption of IFRS 2 - "Share- Based Payments" (Note 2.1.4)	_	-	59,088	-	(59,088)	-	-	
Balance as at November 30, 2006 as restated	979,003	46,097	59,088	2,378,422	779,276	3,262,883	4,241,886	
Profit for the year ended November 30, 2007 - as restated	-	-	-	-	1,184,762	1,184,762	1,184,762	
Transfer to general reserve subsequent to the year ended November 30, 2006	-	-	-	540,000	(540,000)	=	-	
Final dividend for the year ended November 30, 2006 declared subsequent to the year end	-	-	-	-	(293,701)	(293,701)	(293,701)	
1st Interim dividend for the year ended November 30, 2007	-	-	-	-	(195,801)	(195,801)	(195,801)	
Transfer to unappropriated profit from general reserve	-	-	-	(1,200,000)	1 ,200,000	-	-	
2nd Interim dividend for the year ended November 30, 2007	-	-	-	-	(1,272,704)	(1,272,704)	(1,272,704)	
Capital contribution from Abbott International LLC, USA (Note 2.1.4)	-	-	24,831	-	-	24,831	24,831	
Balance as at November 30, 2007 - as restated	979,003	46,097	83,919	1,718,422	861,832	2,710,270	3,689,273	
Balance as at November 30, 2007 as previously reported	979,003	46,097	-	1,718,422	945,751	2,710,270	3,689,273	
Effect of adoption of IFRS 2 - "Share- Based Payments" (Note 2.1.4)	-	-	83,919	-	(83,919)	-		
Balance as at November 30, 2007 as restated	979,003	46,097	83,919	1,718,422	861,832	2,710,270	3,689,273	
Profit for the year ended November 30, 2008	-	-	-	-	343,980	343,980	343,980	
Transfer to general reserve subsequent to the year ended November 30, 2007	-	-	-	650,000	(650,000)	-	-	
Final dividend for the year ended November 30, 2007 declared subsequent to the year end	-	-	-	-	(293,701)	(293,701)	(293,701)	
Interim dividend for the year ended November 30, 200	- 8	-	-	-	(195,801)	(195,801)	(195,801)	
Capital contribution from Abbott International LLC, USA (Note 2.1.4)	-	-	24,761	-	-	24,761	24,761	
Balance as at November 30, 2008	979,003	46,097	108,680	2,368,422	66,310	2,589,509	3,568,512	

The annexed notes 1 to 37 form an integral part of these financial statements.

Asif Jooma Chief Executive Shamim Ahmed Khan Director



Notes to the Financial Statements for the year ended November 30, 2008

1 THE COMPANY AND ITS OPERATIONS

Abbott Laboratories (Pakistan) Limited (The Company) is a public limited company incorporated in Pakistan on July 02, 1948, and its shares are quoted on the Karachi, Lahore and Islamabad stock exchanges. The address of its registered office is opposite Radio Pakistan Transmission Centre, Hyderabad Road, Landhi, Karachi. The Company is principally engaged in the manufacture, import and marketing of research based pharmaceutical, nutritional, diagnostic, diabetic care, molecular devices, hospital and consumer products and in providing toll manufacturing services.

2 SUMMARY OF SIGNIFICANT ACCOUNTING POLICIES

The significant accounting policies applied in the preparation of these financial statements are set out below. These policies have been consistently applied to all the years presented, unless otherwise stated.

2.1 Basis of preparation

2.1.1 Statement of compliance

These financial statements have been prepared in accordance with approved accounting standards as applicable in Pakistan. Approved accounting standards comprise of such International Financial Reporting Standards (IFRS) issued by the International Accounting Standards Board as are notified under the Companies Ordinance, 1984, provisions of and directives issued under the Companies Ordinance, 1984. In case requirements differ, the provisions of or directives issued under Companies Ordinance, 1984 shall prevail.

2.1.2 Accounting convention

These financial statements have been prepared under the historical cost convention except for certain financial instruments which are measured at fair value.

2.1.3 Standards, amendments and interpretations to existing standards that are not yet effective and have not been early adopted by the Company

Following standards and interpretations, which were issued by IASB before November 30, 2008 and are not yet in effect, have not been adopted early and are unlikely to have a material impact on the Company once adopted:

	'
	beginning on or after
IFRS 3 - Business Combinations (Revised)	July 1, 2009
IFRS 7 - Financial instruments: Disclosures	April 28, 2008
IFRS 8 - Operating segments	January 1, 2009
IAS 1 - Presentation of financial statements (Revised)	January 1, 2009
IAS 23 - Borrowing costs (Revised)	January 1, 2009
IAS 27 - Consolidated and separate financial statements (Revised) July 1, 2009
IFRIC 12 - Service concession arrangements	January 1, 2008
IFRIC 13 - Customer loyalty programmes	July 1, 2008
IFRIC 14, 'IAS 19 - The limit on a defined benefit asset, minimum	
funding requirements and their interaction'	January 1, 2008



Effective for annual periods

However, the application of IFRS 7, IFRS 8 and IAS 1 would impact the presentation and disclosures of the Company's financial statements.

2.1.4 Adoption of standard & interpretations effective in current period

On December 1, 2007, Abbott Pakistan adopted IFRS 2 - "Share Based Payments" and IFRIC 11 - "Group and Treasury Share Transactions", which require that fair value of share -based awards relating to stock options granted by Abbott International LLC, USA, be recorded in the results of operations of the Company.

The above has been applied retrospectively and accordingly comparative amounts in respect of profit for the period and equity have been restated for all the prior periods presented through adjustment to opening balance of un-appropriated profit.

2.1.5 Critical accounting estimates and judgments

The preparation of financial statements in conformity with approved accounting standards requires the use of certain critical accounting estimates. It also requires management to exercise its judgment in the process of applying the Company's accounting policies. The areas where assumptions and estimates are significant to the Company's financial statements or where judgment was exercised in application of accounting policies are as follows:

- i) Provision for impairment of trade debts, trade deposits and other receivables (note 12, note 14 and note 15);
- ii) Provision for obsolete and slow moving stores and spares and stock-in-trade (note 10 and note 11):
- iii) Estimates of receivables and payables in respect of staff retirement benefit schemes (note 20); and
- iv) Share based payments (note 2.21)

Estimates and judgments are continually evaluated and are based on historical experience, including expectations of future events that are believed to be reasonable under the circumstances.

2.2 Functional and presentation currency

Items included in the financial statements are measured using the currency of the primary economic environment in which the Company operates (the "functional currency"). The financial statements are presented in Pakistan Rupees, which is the Company's functional and presentation currency.

2.3 Fixed assets

Property, plant and equipment

(a) Owned

These assets are stated at cost less accumulated depreciation and impairment loss (if any) except freehold land and capital work-in-progress, which are stated at cost.

(b) Leased

Leased asset comprises of leasehold land which is stated at cost less accumulated amortisation less accumulated impairment, if any.

(c) Depreciation / amortisation

Depreciation is charged to income applying the straight line method whereby the cost less residual value of an asset is allocated over its estimated useful life at the rates given in note 8.1. Depreciation on assets is charged from the month of addition to the month of disposal. The assets' residual values and useful lives are reviewed, and adjusted if appropriate, at each financial year end. Amortisation on leasehold land is charged to income equally over the period of the lease.

(d) Gains or losses on disposal of fixed assets

Gains or losses on disposal of fixed assets are taken to the profit and loss account in the period in which they arise.

(e) Subsequent costs

Subsequent costs are included in the assets' carrying amount and recognised as a separate asset as appropriate, only when it is probable that future benefits associated with the item will flow to the Company and the cost of the item can be measured reliably. All other repairs and maintenance are charged to income as and when incurred.

(f) Capital work-in-progress

All expenditure connected to the specific assets incurred during installation and construction period are carried under this head. These are transferred to specific assets as and when assets are available for use.

2.4 Stores and spares

These are valued at cost determined on the weighted average basis. Cost in relation to items in transit comprises of invoice value and other charges incurred thereon upto the balance sheet date. Provision is made in the financial statements for obsolete and slow moving items based on estimates regarding their useability.

2.5 Stock-in-trade

Stock of raw and packing materials, work-in-process and finished goods are valued at the lower of cost, calculated on first-in-first-out basis, and net realisable value. Cost in relation to work-in-process and finished goods represents direct cost of materials, direct wages and an appropriate portion of production overheads. Cost in relation to items in transit represents invoice value and other charges incurred thereon upto the balance sheet date.

Provision is made in the financial statements for obsolete and slow moving items based on estimates regarding their useability.

Net realisable value signifies the estimated selling price in the ordinary course of business less estimated costs of completion and estimated costs necessary to make the sale.



2.6 Trade debts and other receivables

Trade debts and other receivables are recognized initially at fair value and subsequently measured at amortized cost less provision for impairment. A provision for impairment of trade debts is estimated when there is objective evidence that the Company will not be able to collect all amount due according to the original terms of the receivables. The carrying amount of the asset is reduced through the use of an allowance account, and the amount of the loss is recognized in the profit and loss account within 'other operating charges'. When a trade debt is uncollectible, it is written off against the allowance account for trade debts. Subsequent recoveries of amounts previously written off are credited against 'selling and distribution expenses' in the profit and loss account.

2.7 Sample inventory

Sample inventory is classified as prepayment in the balance sheet and is carried at cost. The cost of sample inventory is charged to income on issuance of samples to medical practitioners. Provision is made in the financial statements for obsolete and slow moving items based on estimates regarding their useability.

2.8 **Taxation**

Current

Provision for current taxation is based on taxable income at the current rates of taxation after taking into account tax credits and rebates available, if any, and taxes paid under the Final Tax Regime (FTR). The charge for current tax also includes adjustments for prior years or otherwise considered necessary for such years.

Deferred

Deferred tax is recognised using the balance sheet liability method, on all temporary differences between the carrying amount of assets and liabilities and their tax bases after adjusting for the impact of FTR.

Deferred tax assets are recognised for all deductible temporary differences and carry forward of unused tax credits and losses, to the extent that it is probable the taxable profit will be available against which the deductible temporary differences and / or carry-forward of unused tax credits and losses can be utilised.

The carrying amount of deferred tax asset is reviewed at each balance sheet date and is recognized only to the extent that it is probable that future taxable profits will be available against which the asset may be utilized.

Deferred tax is determined using tax rates and laws that have been enacted or substantially enacted by the balance sheet date and are expected to apply when the related deferred tax asset is realised or the deferred tax liability is settled.

2.9 Cash and cash equivalents

Cash and cash equivalents comprise of cash in hand, cheques and drafts in hand and in transit and balances with banks in savings, deposit, current accounts and short-term running finance, if any.

2.10 Trade and other payables

Short-term liabilities for trade and other amounts payable are recognised initially at fair value and subsequently carried at amortised cost.

2.11 **Dividend distribution**

Dividend distribution to the Company's shareholders is recognised as a liability in the financial statements in the period in which the dividends are declared by the Company.

2.12 **Provisions**

Provisions are recognised when the Company has a present legal or constructive obligation as a result of past events; it is probable that an outflow of resources will be required to settle the obligation; and the amount has been reliably estimated. Provisions are reviewed at each balance sheet date to reflect the current best estimate.

2.13 Staff retirement benefits

The Company operates:

- A recognised provident fund for all permanent employees who have completed six months' service; and
- an approved funded pension scheme for all its permanent employees who have completed one year's service.

Contributions and annual provisions to cover the obligation under the funded pension scheme are made based on annual actuarial valuation. The actuarial valuation is carried out using the Projected Unit Credit Method. The actuarial gains and losses arising at each valuation date are recognised immediately in profit and loss account. Staff retirement benefits are payable to employees on completion of the prescribed qualifying period of service under the scheme.

2.14 Liability for employees' compensated absences

The Company accounts for the liability in respect of employees' compensated absences in the year in which these are earned. Provisions to cover the obligations are made using the current salary levels of employees.

2.15 Foreign currency transactions

Transactions denominated in foreign currencies are recorded in Rupees at the foreign currency rates prevailing on the date of transaction. Monetary assets and liabilities in foreign currencies are translated into Rupees at the rates of exchange approximating those at the balance sheet date. Exchange differences are taken to the profit and loss account.



2.16 **Derivative financial instruments**

Derivative financial instruments held by the Company generally comprise of forward foreign exchange contracts. Derivatives are initially recognised at fair value on the date a derivative contract is entered into and are subsequently re-measured at their fair value. Changes in the fair value derivative instruments are recognised immediately in the profit and loss account.

2.17 Revenue recognition

- Sales are recorded on dispatch of goods to customers.
- Service income is recognised when the related services are rendered.
- Income on investments / deposits and other income are recognised on accrual basis.

2.18 Impairment

The carrying amounts of the Company's assets are reviewed at each balance sheet date to determine whether there is any indication of impairment loss. If any such indication exists the asset's recoverable amount is estimated in order to determine the extent of impairment loss, if any. Impairment losses are recognised as an expense in the profit and loss account.

2.19 Financial instruments

All the financial assets and financial liabilities are recognised at the time when the company becomes a party to the contractual provisions of the instrument. Financial assets are derecognised at the time when the company loses control of the contractual rights that comprise the financial assets. All financial liabilities are derecognised at the time when they are extinguished that is, when the obligation specified in the contract is discharged, cancelled or expires. Any gains or losses on derecognition of financial assets and financial liabilities are taken to profit and loss account currently.

Financial instruments carried on the balance sheet include loans, deposits, trade debts, accrued profit, other receivables, cash and bank balances and trade and other payables. The particular recognition method adopted are disclosed in the individual policy statements associated with each item.

Financial assets and liabilities are offset and the net amount reported in the financial statements only when the Company has a legally enforceable right to offset the recognised amounts and intends either to settle on a net basis or to realise the asset and settle the liability simultaneously.

2.20 Segment reporting

A business segment is a group of assets and operations engaged in providing products or services that are subject to risks and returns that are different from those of other business segments.

The Company has following three reportable business segments on the basis of product characteristics.

Pharmaceutical

The Pharmaceutical segment is engaged in the manufacture, import and marketing of research based pharmaceutical products registered with the Ministry of Health and in providing toll manufacturing services.

Nutritional

The Nutritional segment is engaged in the manufacture, import and marketing of pediatric nutritional products and medical nutritional products.

Others

The Others segment represents the manufacture, import and marketing of diagnostic equipment, diabetic care, molecular devices, their testing kits and general healthcare products.

2.21 Share based compensation

The economic cost of awarding shares to employees is reflected by recording a charge in the profit and loss account equivalent to the fair value of shares on the grant date over the vesting period. A corresponding reserve is created to reflect the equity component.

Upon adoption of IFRS 2 - "Share Based Payments" and IFRIC 11 - "Group and Treasury Share Transactions", as referred to in note 2.1.4 above, the Company has adopted accounting policy with respect to employee benefits cost arising from relating to stock options granted by Abbott International LLC, USA.

The change in accounting policy has been applied retrospectively and accordingly comparative amounts in respect of profit for the year and equity have been restated for all the prior periods presented through adjustment to opening balance of un-appropriated profit.

Had the accounting policy not been changed, amounts in respect of profit after tax for the year and unappropriated profit would have been higher by Rs 24.761 million and Rs 108.680 million respectively (November 30, 2007: Rs 24.831 million and Rs 83.919 million respectively) and other reserves would have been lower by the amount of unappropriated profit stated above.



AUTHORIZED CAPITAL 3.

	2008 Number o	2007 of shares		2008 (Rupee	2007 es '000)
	200,000,000	100,000,000	Ordinary shares of Rs 10 each	2,000,000	1,000,000
4	ISSUED, SU	IBSCRIBED AI	ND PAID-UP CAPITAL		
	5,832,196	5,832,196	Ordinary shares of Rs 10 each issued as fully paid for cash	58,322	58,322
	18,479,640	18,479,640	Ordinary shares of Rs 10 each issued as fully paid for consideration other than cash	184,796	184,796
	73,588,466	73,588,466	Ordinary shares of Rs 10 each issued as fully paid bonus shares	735,885	735,885
	97,900,302	97,900,302		979,003	979,003

As at November 30, 2008, Abbott Asia Investments Limited, UK held **76,259,454** shares. The ultimate holding company is Abbott International LLC, USA.

5 **DEFERRED TAXATION**

	2008	2007
	(Rupees	s '000)
Deferred tax liability arising due to accelerated		
tax depreciation allowance	152,603	136,345
Deferred tax asset arising in respect of short-term provisions	(51,997)	(25,931)
	100,606	110,414

6	TRADE AND OTHER PAYABLES	Note	2008 (Ruj	2007 pees '000)
	Creditors Accrued liabilities Advances from customers Unclaimed dividends Bills payable Payable to related parties Sales tax payable Workers' Profit Participation Fund Central Research Fund Material on loan Workers' Welfare Fund Unrealized loss on revaluation of forward exchange contract Staff Pension Fund Others	6.1 6.2 6.3	68,816 410,607 25,940 6,956 156,794 21,185 14,472 29,218 8,576 - 23,865	67,062 330,963 14,194 9,176 239,391 18,462 12,640 95,292 35,486 234 51,674 353 - 6,754 881,681

6.1 Bills payable include the following amounts payable to related parties:

Other related parties

o in or rotatou partico		
Abbott Pharmaceuticals, Inc. Puerto Rico	30,644	22,759
Abbott Tobal Products- USA	17	-
Abbott Gmbh Diagnostic	26,323	10,393
Abbott Logistics B.V.	53,804	178,077
Abbott Labs PTE LtdSingapore	31,295	7,279
Abbott International LLC., USA	1,738_	11,124
	143,821	229,632

6.2 Payable to related parties represents the following amounts payable to:

Other related parties

Abbott Australasia Pty Limited	327	120
Abbott Ireland	126	73
Abbott Laboratories Manufacturing Zwolle	670	-
Abbott International LLC., USA	15,974	18,204
Abbott Mearo	57	40
Abbott Indonesia	3,635	-
Abbott Labs PTE LtdSingapore	390	24
Abbott International Germany	6	1_
	21,185	18,462



6.3	Workers' Profit Participation Fund	Note	2008 (Rupee	2007 es '000)
	Balance at the beginning of the year Interest on funds utilised in the Company's business	25	95,292 146 95,438	76,999
	Allocation for the year	24	<u>29,218</u> 124,656	95,292 172,291
	Less: Amount paid to the fund		95,438 29,218	76,999 95,292

7 **CONTINGENCIES AND COMMITMENTS**

7.1 Contingencies

The Company has given bank guarantees of Rs 40.853 million (2007: Rs 45.253 million) to the Customs Department, a utility company and other institutions against tenders.

7.2 Commitments

- 7.2.1 Commitments for capital expenditure as at November 30, 2008 aggregated approximately Rs 42.732 million (2007: Rs. 34.828 million).
- 7.2.2 The facility for letters of credit as at November 30, 2008 amounted to Rs 450.000 million (2007: Rs 550.000 million) out of which an amount of Rs 152.876 million (2007: Rs 405.583 million) was unutilised at the year end. The facility is secured against first pari passu charge over stocks and book debts of the Company and corporate guarantee from Abbott International LLC, USA. Commitments in respect of letters of credit as at November 30, 2008 aggregated approximately Rs 297.124 million (2007: Rs 144.417 million).
- 7.2.3 Commitments in respect of forward exchange contracts as at November 30, 2008 aggregated Rs NIL (2007: Rs. 602.833 million).

8 FIXED ASSETS - property, plant and equipment

	Note	2008 (Rupe	2007 es '000)
Operating fixed assets Capital work-in-progress	8.1 8.5	1,358,355 202,480 1,560,835	1,421,281 95,540 1,516,821

8.1 Operating fixed assets

The following is a statement of operating fixed assets:

Buildin

	Freehold land	Leasehold land	Buildings on freehold land	Buildings on leasehold land	Plant & machinery	Vehicles	Office equipment	Computers	Demonstra -tion equipment note 8.2	Total
					(Rup	ees '000) -				
At December 1, 2006										
Cost Accumulated depreciation /	20,679	2,718	179,226	66,683	1,376,205	168,432	40,539	149,009	284,553	2,288,044
amortisation	-	629	132,582	53,976	770,639	74,915	33,420	118,374	139,783	1,324,318
Net book value	20,679	2,089	46,644	12,707	605,566	93,517	7,119	30,635	144,770	963,726
Year ended November 30, 2007										
Opening net book value Additions / Transfer	20,679	2,089	46,644 135,538	12,707	605,566 395,679	93,517 41,499	7,119 1,084	30,635 3,014	144,770 74,845	963,726 651,659
Disposals / Write off / Adjustment Cost	-	-	-	-	4,268	28,317	-	-	1,540	34,125
Depreciation	ordisation - 629 132,582 53,976 770,639 book value 20,679 2,089 46,644 12,707 605,566 ed November 30, 2007 let book value 20,679 2,089 46,644 12,707 605,566 'Transfer - 135,538 - 395,679 / Write off / Adjustment ciation 400 bon / amortisation of for the year - 29 11,323 1,871 94,287 et book value 20,679 2,080 170,859 10,836 906,558 aber 30, 2007 let ded depreciation / sation - 658 143,905 55,847 861,058 let down and some and som	21,326	-	-	657	25,851				
Depreciation / amortisation	-	-	-	-		6,991	-	-	883	8,274
charge for the year		29	11,323	1,871	94,287	22,542	2,326	10,521	42,931	185,830
Closing net book value	20,679	2,060	170,859	10,836	906,558	105,483	5,877	23,128	175,801	1,421,281
At November 30, 2007										
Cost Accumulated depreciation /	20,679	2,718	314,764	66,683	1,767,616	181,614	41,623	152,023	357,858	2,905,578
amortisation	-	658	143,905	55,847	861,058	76,131	35,746	128,895	182,057	1,484,297
Net book value	20,679	2,060	170,859	10,836	906,558	105,483	5,877	23,128	175,801	1,421,281
Year ended November 30, 2008										
Opening net book value Additions / Transfer	20,679	2,060	170,859 -	10,836		105,483 31,445	5,877 4,551	23,128 12,857	175,801 33,318	1,421,281 148,474
Disposals / Write off Cost	-	-	-	-	185	27,753	-	-	5,386	33,324
Depreciation	-	-	-	-	54	19,486	-	-	5,386	24,926
	=	=	-	-	131	8,267	=	=	-	8,398
Depreciation / amortisation charge for the year	-	29	10,274	1,851	107,087	23,168	1,717	11,035	47,841	203,002
Closing net book value	20,679	2,031	160,585	8,985	865,643	105,493	8,711	24,950	161,278	1,358,355
At November 30, 2008										
Cost Accumulated depreciation /	20,679	2,718	314,764	66,683	1,833,734	185,306	46,174	164,880	385,790	3,020,728
amortisation	-	687	154,179	57,698	968,091	79,813	37,463	139,930	224,512	1,662,373
Net book value	20,679	2,031	160,585	8,985	865,643	105,493	8,711	24,950	161,278	1,358,355
Annual rate of depreciation / amortisation										
2007 2008	-	1.06 1.06	2-10 2-10	5-10 5-10	5-20 5-20	20-25 20-25	10-33 10-33	20-33 20-33	12.5-33 12.5-33	



- 8.2 Demonstration equipment of the Company is in the possession of various hospitals and clinics.
- **8.3** The depreciation charge for the year has been allocated as follows:

	Note	2008	2007
		(Rupe	es '000)
Cost of goods sold and services	19	117,883	108,278
Selling and distribution expenses	21	73,610	66,776
Administrative expenses	22	11,509_	10,776
		203,002	185,830

Details of disposals of operating fixed assets having book value exceeding Rs 50,000:

Description	Cost	Accumulated depreciation	Book value	Sale proceeds	Mode of disposal	Particulars of purchaser	
			es '000) -				
cles	874	653	221	343	Negotiation	MUHAMMAD IRSHAD	Employee
	1,969	1,575	394	800	Negotiation	SH ADNAN LATEEF	Employee
	986	788	198	565	Negotiation	MUHAMMAD MOHSIN	Employee
	9,429	7,292	2,137	1,751	Open Market Auction	SALMAN YOUSUF	C-3/1 Gulshan-e-lqbal
							Block -7, Karachi
	630	504	126	371	Open Market Auction	SHEIKH ABDULLAH	H.No.207 Area 378
							Landhi Karachi
	871	546	325	435	Negotiation	HAIDER ABBAS JAFRI	Employee
	969	297	672	816	Negotiation	RIAZ AHMED	Ex-Employee
	1,279	205	1,074	1,111	Negotiation	SALEEM AZIZ	Employee
	1,084	173	911	935	Negotiation	M. YAHYAH FAROOQI	Employee
	981	615	366	592	Negotiation	RAIZ ABBAS HAIDER	Employee
	765	612	153	416	Negotiation	MANSOOR ATHER	Employee
	874	700	174	362	Negotiation	NAEEMUDDIN	Employee
	896	716	180	358	Negotiation	SAAD SIDDIQUI	Employee
	978	782	196	391	Negotiation	WASIF AZEEM	Employee
	1,215	972	243	563	Negotiation	FARHAT QADEER DAR	Ex-Employee
	898	718	180	359	Negotiation	HABIB AHMED	Employee
	391	313	78	252	Negotiation	ABID HUSAIN	Employee
	1,334	1,067	267	534	Negotiation	ATHER NOMAN	Employee
	1,329	957	372	532	Negotiation	SADI SYED	Employee
	27,752	19,485	8,267	11,486			
t and							
achinery	185	54	131	44	Negotiation	AAMER M.MALIK	Ex-Employee
	185	54	131	44			
onstration							
uipment	5,386	5,386		_	Written off		

8.5 Capital work-in-progress

	Buildings on freehold	Plant and	Vehicles	Others	Total
	land	machinery			
		(Ri	upees '000)		
At December 1, 2006	125,253	341,351	5,692	1,001	473,297
Additions	18,414	135,072	40,648	16,069	210,203
Transferred to fixed assets	(135,538)	(395,679)	(41,499)	(15,244)	(587,960)
At November 30, 2007	8,129	80,744	4,841	1,826	95,540
Additions	-	168,415	36,963	31,794	237,172
Transferred to fixed assets	-	(66,303)	(31,445)	(32,484)	(130,232)
At November 30, 2008	8,129	182,856	10,359	1,136	202,480

During the year property, plant and equipment amounting to Rs NIL (2007: Rs 13.088 million) were purchased from 'other related parties'. 8.6

2008 2007 Note ---- (Rupees '000) -----

9 LONG-TERM LOANS AND ADVANCES - considered good

Long-term loans

Due from:

- Executives - Employees	9.1	507 38,506 39,013	832 41,282 42,114
Less: recoverable within one year			
- Executives		289	477
- Employees		16,667	17,310
	13	16,956	17,787
		22,057	24,327
Long-term advances			
- Employees		1,523	1,565
		23,580	25,892



2007

		11010	(Rupee	es '000)
9.1	Reconciliation of carrying amount of long-term loans to executives:		(i lupoo	<i>σ</i> σσο,
	Opening balance Disbursements during the year Transfer of balances of employee cadre to		832 -	442 600
	executive cadre Less: Repayments during the year Closing balance		510 835 507	358 568 832
9.2	Loans given to executives and employees are These loans are interest-free and are repayab maximum period of four years. These loans ar scooters, vehicles and television sets. The loa way of registration of vehicles purchased in the	le in equ re for the ans for pi	al monthly installmer purpose of purchas urchase of vehicles a	nts within a se of fridges,
9.3	The maximum aggregate amount of loans due during the year was Rs 1.282 million (2007: F			of any month
10	STORES AND SPARES			
	Stores Spares [including spares-in-transit Rs 0.611 r (2007: Rs NIL million)]	nillion	41,264 31,134	42,480 28,515
	,		72,398	70,995
	Less: Provision for slow moving and obsolete items	10.1	24,651 47,747	23,120 47,875
10.1	Reconciliation of provision for slow moving	ng and	obsolete items	
	Opening provision Charge / (Reversal) for the year Closing provision		23,120 1,531 24,651	24,007 (887) 23,120
11	STOCK-IN-TRADE			
	Raw and packing materials [including stock-in Rs 28.749 million (2007: Rs 75.474 million) Work-in-process Finished goods [including stock-in-transit Rs 87.233 million (2007: Rs 72.233 million)]	738,094 125,519 979,425	623,642 98,017 697,364
	Less: Provision for slow moving and obsolete items	11.3	1,843,038 146,838 1,696,200	1,419,023 55,515 1,363,508

Note

2008

- 11.1 Write down of inventories recognised as an expense in the current year amounts to Rs 66.311 million (2007: Rs 14.415 million).
- Stock-in-trade includes finished goods costing Rs 178.287 million (2007: Rs 121.611 million) valued at net realisable value amounting to Rs 121.211 million (2007: Rs 110.026 11.2

		Note	2008 (Rupees '	2007 000)
11.3	Reconciliation of provision for slow mov	ing and ol	osolete items	
	Opening provision Charge for the year Write backs during the year Closing provision		55,515 111,175 (19,852) 146,838	37,867 17,648 - 55,515
12	TRADE DEBTS			
12.1	Considered good: Secured - Due from other related parties - Others Unsecured Considered doubtful: Unsecured Less: Provision for doubtful debts Due from other related parties Abbott Logistics B.V. Abbott Laboratories Indonesia	12.1	1,954 39,197 41,151 97,853 139,004 11,135 150,139 11,135 139,004 1,744 210 1,954	1,130 24,271 25,401 103,416 128,817 15,772 144,589 15,772 128,817 1,113 17 1,130
12.2	Reconciliation of provision for doubtful	debts		
	Opening provision (Reversal) / charge for the year Written off during the year Closing provision	23 & 24	15,772 (1,870) (2,767) 11,135	15,015 1,569 (812) 15,772



		Note	2008 (Rupee	2007 s '000)
12.3	The maximum aggregate amount due from parties at the end of any month during the		15,484	11,056_
13	LOANS AND ADVANCES - considered	d good		
	Current portion of long-term loans Advances to: - Executives - Employees - Suppliers	9	16,956 289 565 854 3,506 4,360 21,316	17,787 617 287 904 14,678 15,582 33,369
13.1	The maximum aggregate amount of advanexecutives at the end of any month during and Rs 4.636 million (2007: Rs 0.235 mill respectively.	the year were	Rs 0.570 million, R	s 0.857 million
13.2	Advances to key management personnel 2008 amount to Rs NIL million (2007: Rs 0			vember 30,
14	TRADE DEPOSITS AND SHORT-TERM	/ PREPAYN	IENTS	

Considered good		
Trade deposits	72,812	22,368
Prepayments [including sample inventory Rs 42.021	04.070	70.000
million (2007: Rs 39.124 million)]	91,973	79,620
	164,785	101,988
Considered doubtful		
Trade deposits	3,167_	2,420_
	167,952	104,408
Less: Provision for doubtful trade deposits 14.1	3,167	2,420
	164,785	101,988
Reconciliation of provision for doubtful trade dep	posits	
Opening provision	2,420	1,658

24

747

3,167

762

2,420

14.1

Charge for the year

Closing provision

15	OTHER RECEIVABLES	Note	2008 (Rupee	2007 s '000)
	Considered good Due from related parties Material on loan Insurance claim receivable Service fee for toll manufacturing Staff pension fund Others	15.1 20.1.1	19,170 1,807 2,336 935 - 11,217 35,465	11,543 6,948 3,540 433 167,314 7,502 197,280
	Considered doubtful Less: Provision for doubtful other receivables	15.2	1,646 37,111 1,646	1,382 198,662 1,382
15.1	Due from related parties	10.2	35,465	197,280
	Abbott Labs PTE Ltd Singapore Abbott International LLC., USA Abbott Laboratories Japan Abbott Laboratories Malaysia Abbott Laboratories Maero Abbott Laboratories Manufacturing Zwolle Abbott Laboratories Mature product USA		10,391 3,891 234 3,613 124 476 441 19,170	9,027 2,288 - 24 204 - - 11,543
15.2	Reconciliation of provision for doubtful of	ther rece	ivables	
	Opening provision Charge / (reversal) for the year Closing provision	23 & 24	1,382 	1,411 (29) 1,382
15.3	The maximum aggregate amount due from reat the end of any month during the year	elated partic	es 21,601	12,349
16	OTHER FINANCIAL ASSETS			
	Investment - held to maturity		<u>-</u>	600,000



17	CASH AND BANK BALANCES	Note	2008 2007 (Rupees '000)	
	With banks Savings accounts:			
	- Local currency - Foreign currency		135,253 41,084 176,337	178,371 12,275 190,646
	Deposit accounts: - Local currency Current accounts:		800,000	250,000
	- Local currency In hand		<u>687</u> 977,024	<u>5,788</u> 446,434
	- Foreign currency - Local currency		359 2,078	346 -
18	Cheques and drafts in hand and in transit SALES – NET	t	72,028 1,051,489	49,338 496,118
	Local		7,189,316	6,627,451
	Export - to related parties Export - to others	31	38,539 119,628 158,167 7,347,483	74,477 98,590 173,067 6,800,518
	Less: Sales returns and discounts Sales tax and excise duty		154,243 134,229 288,472 7,059,011	129,801 124,346 254,147 6,546,371

		Note	2008	2007 Restated
10	OOST OF OOODS SOLD AND SERVICES		(R	upees '000)
19	COST OF GOODS SOLD AND SERVICES			
	Opening work-in-process		98,017	36,319
	Raw and packing materials consumed		2,578,756 2,676,773	1,661,811 1,698,130
	Manufacturing expenses:			
	Salaries, wages, allowances and staff welfare	19.1	912,919	374,767
	Stores and spares consumed Fuel and power		42,287 112,022	45,448 102,277
	Depreciation	8.3	117,883	108,278
	Repairs and maintenance	0.0	50,440	30,636
	Technical service fee	31	59,593	66,117
	Insurance		5,100	4,528
	Printing and stationery		2,213	1,733
	Travelling and entertainment		5,408	3,235
	Rent, rates and taxes		1,038	1,997
	Laboratory testing supplies		10,980	12,598
	Computer expenses Postage, telephone and telegram		13,564 5,595	10,644 4,409
	Others	19.2	54,361	48,163
	Ou ioro	10.2	1,393,403	814,830
			4,070,176	2,512,960
	Closing work-in-process		(125,519)	(98,017)
	Cost of goods manufactured and services		3,944,657	2,414,943
	Finished goods			
	Opening stock		697,364	892,571
	Purchases		1,328,913	1,246,586
			5,970,934	4,554,100
	Closing stock		(979,424)	(697,364)
			4,991,510	3,856,736
19.1	Salaries, wages, allowances and staff welfare - note 20.3 (2007: net reversal of Rs 44.823 r			
10.0	Dataile of other common			
19.2	Details of other expenses			
	Other fees and purchased services		24,831	16,653
	Recruitment and training expenses		628	832
	Membership and subscription		373	391
	Conference expenses		854	447
	Miscellaneous expenses		27,675	29,840
			54,361	48,163



20 STAFF RETIREMENT BENEFITS

20.1 Defined benefit scheme

As mentioned in note 2.13, the Company operates a funded pension scheme for all its permanent employees. Contributions are made to the scheme based on actuarial recommendations. The latest actuarial valuation was carried out as at November 30, 2008 using the Projected Unit Credit Method.

The information provided in note 20.1.1 to 20.1.12 has been obtained from the actuarial valuation carried out as at November 30, 2008.

20.1.1	Amounts recognised in the balance sheet	Note	2008 (Ru _l	2007 pees '000)
	Present value of the defined benefit obligation Less: Fair value of the plan assets Deficit / (surplus)	20.1.2 20.1.3	1,505,257 931,597 573,660	1,259,971 1,427,285 (167,314)
20.1.2	Movement in the present value of the de	fined ber	nefit obligation	:
	Obligation at beginning of year Current service cost Interest cost Benefits paid Actuarial loss / (gain) Obligation at end of year		1,259,971 73,486 135,827 (51,716) 87,689 1,505,257	1,148,449 66,767 123,428 (54,168) (24,505) 1,259,971
20.1.3	Movement in the fair value of plan assets	s:		
	Fair value at beginning of year Expected return on plan assets Company contributions Benefits paid Actuarial gain/(loss) Fair value at end of year		1,427,285 145,762 15,634 (51,716) (605,368) 931,597	1,154,297 126,033 36,630 (54,168) 164,493 1,427,285
20.1.4	Amounts recognised in the profit and los	s accour	nt:	
	Current service cost Interest cost Expected return on plan assets Net actuarial loss / (gain) recognised during the	ne year	73,486 135,827 (145,762) 693,057 756,608	66,767 123,428 (126,033) (188,998) (124,836)

		2008 (Rupee	2007 es '000)
20.1.5	Actual return on plan assets	(459,606)	290,526
		2008 (Percent pe	2007 er annum)
20.1.6	Principal actuarial assumptions used were as foll	ows:	•
	Discount rate	16.00	11.00
	Expected return on plan assets	16.00	11.00
	Future salary increases	13.79	8.89
	Future pension increases	7.41	2.78
		2008	2007
		(Rupe	es '000)
20.1.7	Plan assets are comprised as follows:		
	Debt	404,886	441,788
	Equity	157,201	404,436
	Mixed funds	197,400	475,713
	Cash	172,110	105,348
		931,597	1,427,285

20.1.8 During the current year, stock exchanges imposed a "floor" restriction on prices of equity securities based on closing prices of August 27, 2008 and subsequently Securities and Exchange Commission of Pakistan (SECP) suspended the redemption of units of mutual funds in October 2008 which continues to exist as at November 30, 2008 uptill the mid of December 2008. This imposition of floor and suspension of redemption of units of mutual funds had rendered the market inactive as at November 30, 2008 thus, restricting the use of last quoted prices as a basis for determination of fair value of Plan assets as at November 30, 2008.

Under the circumstances, subsequent transactions after the removal of the "floor" on prices of equity securities and removal of suspension of redemption of units of mutual funds are taken to estimate fair value.

The Company's Actuary has confirmed that the pension plan is adequately funded to meet its obligations.

- 20.1.9 Pension plan assets include the Company's ordinary shares with a fair value of Rs 39.311 million (2007: Rs 89.164 million).
- 20.1.10 The expected return on plan assets was taken as 16%, which is representative of yields on long-term Government bonds and term deposits with banks.
- 20.1.11 Expected contributions to the plan for the year ending November 30, 2009 is Rs 135.000 million.



20.1.12 5 year data on the deficit / (surplus) of the plan is as follows:

	2008	2007	2006	2005	2004
			(Rupees '000)		
Present value of defined benefit obligation	1,505,257	1,259,971	1,148,449	1,002,136	909,953
Fair value of plan assets	931,597	1,427,285	1,154,297	1,081,187	892,614
Deficit / (Surplus)	573,660	(167,314)	(5,848)	(79,051)	17,339

20.1.13 5 year data on experience adjustments is as follows:

	2008	2007	2006	2005	2004
Experience adjustments on plan liabilities - loss / (gain)	6	-2	- Percentage 5	1	5
Experience adjustments on plan assets - gain / (loss)	-65	12	-2	11	2

The adjustments have been expressed as a percentage of the plan liabilities and plan assets at the balance sheet date.

20.2 Defined contribution scheme

An amount of Rs 30.758 million (2007: Rs 27.951 million) has been charged during the year in respect of the contributory provident fund maintained by the Company.

Note	2008	2007
	(Rupees	(000)

20.3 Staff retirement benefit cost recognised in the profit and loss account

Pension cost	31	756,608	(124,836)
Provident fund contribution		30,758	27,951
E.O.B.I.		4,622	4,136
		791,988	(92,749)
Allocated as:			
Cost of goods sold and services	19.1	385,631	(44,823)
Selling and distribution expenses	21.1	314,294	(37,473)
Administrative expenses	22.1	92,063	(10,453)
		791,988	(92,749)

		Note	2008 (R	2007 Restated upees '000)
21	SELLING AND DISTRIBUTION EXPENSES	3		
	Salaries, wages, allowances and staff welfare Rent, rates and taxes Repairs and maintenance Royalty Insurance		645,477 8,481 12,726 14,539 4,894	284,342 7,465 8,838 12,838 4,279
	Depreciation Legal, professional and other services Postage, telephone and telegram Printing and stationery Travelling, conveyance and entertainment Advertising, samples and sales promotion Forwarding expenses Electricity Computer expenses Training and development expenses Packing and miscellaneous supplies Others	21.2	73,610 13,610 14,167 7,484 122,183 268,520 109,629 7,746 10,315 10,068 10,289 32,844 1,366,582	66,776 11,887 13,248 7,262 90,391 240,952 62,084 7,038 12,306 8,417 10,874 26,754
	Less: Reimbursement from related party	31	31,698	25,375 850,376

21.1 Salaries, wages, allowances and staff welfare include a net charge of Rs. 314.294 million - note 20.3 (2007: net reversal of Rs. 37.473 million) in respect of staff retirement benefits.

21.2 Details of other expenses

Other fees and purchased services	12,242	8,492
Security expenses	3,761	4,033
Membership and subscription	750	1,321
Air conditioning expenses	7,137	6,289
Housekeeping expenses	2,261	2,272
Water charges	212	259
Purchased gas	99	138
Miscellaneous expenses	6,382	3,950
	32,844	26,754



		Note	2008 (Rup	2007 Restated ees '000)
22	ADMINISTRATIVE EXPENSES			
	Salaries, wages, allowances and staff welfare Rent, rates and taxes Repairs and maintenance Insurance	22.1	178,845 1,864 3,712 1,712	74,013 1,835 2,865 1,321
	Depreciation Legal, professional and other services Postage, telephone and telegram Printing and stationery Travelling, conveyance and entertainment Electricity Computer expenses Training and development expenses Miscellaneous office supplies	8.3	11,509 1,629 5,006 1,834 11,588 3,980 4,681 716 1,726	10,776 1,319 2,966 1,426 6,339 3,283 3,295 2,700 1,608
	Others	22.2	<u>33,876</u> 262,678	<u>18,115</u> 131,861
	Less: Reimbursement from related party	31	6,941 255,737	8,383 123,478

22.1 Salaries, wages, allowances and staff welfare include a net charge of Rs 92.063 million - note 20.3 (2007: net reversal of Rs 10.453 million) in respect of staff retirement benefits.

22.2 Details of other expenses

Other fees and purchased services	22,527	8,233
Security expenses	1,130	965
Membership and subscription	1,934	1,430
Air conditioning expenses	3,725	3,488
Housekeeping expenses	1,235	1,559
Water charges	90	116
Miscellaneous expenses	3,235	2,324
	33,876	18,115

		Note	2008 (Rupe	2007 es '000)
23	OTHER OPERATING INCOME			
	Gain on disposal of fixed assets Income on investments and deposits Scrap sales Provision for doubtful trade debts no	23.1	3,133 87,416 2,873	7,426 158,202 2,221
	longer required written back Provision for doubtful other receivable	12.2	1,870	-
	no longer required written back Realised gain on revaluation of forward	15.2	-	29
	exchange contract		353	-
	Others		9,900	5,516
			105,545	173,394

23.1 Income on investments and deposits include an amount of Rs 4.366 million (2007: Rs 3.882 million) on account of interest income earned from Abbott Labs PTE Ltd.-Singapore, a related party @ 6.5% (2007: 6.5%) of half of the written down value of assets deployed by the Company on their behalf in the Company's diagnostic division in Pakistan.

24 OTHER OPERATING CHARGES

Workers' Profit Participation Fund	6.3	29,218	95,292
Auditors' remuneration	24.1	1,347	1,155
Donations	24.2	1,461	1,350
Workers' Welfare Fund		10,321	41,486
Central Research Fund		5,495	17,963
Provision for doubtful trade deposits	14.1	747	762
Provision for doubtful other receivables	15.2	264	-
Provision for doubtful trade debts	12.2	-	1,569
Unrealised loss on revaluation of forward contract		-	1,348
Exchange loss		10,322	18,934
Others		5,876	
		65,051	179,859
Auditors' remuneration			

24.1

Statutory audit fee	1,150	850
Special certifications	147	105
Out of pocket expenses	50_	200
	1,347	1,155_



	Note	2008 (Rupe	2007 es '000)
Recipients of donations do not include any don any interest (2007: Rs NIL).	ee in wh	nom a director or I	his spouse had
FINANCE COST			
Bank charges Interest on Workers' Profit Participation Fund		2,558 146 2,704	3,202 - 3,202
TAXATION - net			
Current tax charge - Current year - Prior year Deferred		204,135 6,515 210,650 (9,808) 200,842	464,586 28,536 493,122 66,313 559,435
Relationship between tax expense and acc	ountin	g profit	
Accounting profit before taxation		544,822	1,744,197
Tax rate		35%	35%
Tax on accounting profit Tax for prior years		190,688 6,515	610,469 28,536
Tax effect of: - Expenses that are not deductible in determining taxable profit - Applying lower tax rates to certain income - Others (including the impact arising as a consequence of reversal of deferred tax liab and change in allocation ratio of revenue chargeable under FTR and Non-FTR)	ility	41,589 (27,602) (10,348) 200,842	15,551 (87,230) (7,891) 559,435
	Recipients of donations do not include any donany interest (2007: Rs NIL). FINANCE COST Bank charges Interest on Workers' Profit Participation Fund TAXATION - net Current tax charge - Current year - Prior year Deferred Relationship between tax expense and accounting profit before taxation Tax rate Tax on accounting profit Tax for prior years Tax effect of: - Expenses that are not deductible in determining taxable profit - Applying lower tax rates to certain income - Others (including the impact arising as a consequence of reversal of deferred tax liab and change in allocation ratio of revenue	any interest (2007: Rs NIL). FINANCE COST Bank charges Interest on Workers' Profit Participation Fund TAXATION - net Current tax charge - Current year - Prior year Deferred Relationship between tax expense and accountin Accounting profit before taxation Tax rate Tax on accounting profit Tax for prior years Tax effect of: - Expenses that are not deductible in determining taxable profit - Applying lower tax rates to certain income - Others (including the impact arising as a consequence of reversal of deferred tax liability and change in allocation ratio of revenue	Recipients of donations do not include any donee in whom a director or any interest (2007: Rs NIL). FINANCE COST Bank charges 2,558 Interest on Workers' Profit Participation Fund 146 2,704 TAXATION - net Current tax charge 204,135 210,650 210,650 210,650 200,842 Prior year 6,515 210,650 200,842 Relationship between tax expense and accounting profit Accounting profit before taxation 544,822 Tax rate 35% Tax on accounting profit 190,688 Tax for prior years 6,515 Tax effect of: 544,822 Tax effect of: 549,093 200,842 Tax effect of: 549,093 200,842 Tax effect of: 549,093 200,843 200,843 200,843 200,843 200,843 200,843 200,843 200,843 200,843 200,843 200,843 200,843 200,843 200,843 200,843 200,843 200,843 200,843 200,843 200,843 200,843 200,843 200,843 200,843 200,843 200,843 200,843 200,843 200,843 200,843 200,843 200,843 200,843 200,843 200,843 200,843 200,843 200,843 200,843 200,843 200,843 200,843 200,843 200,843 200,843 200,843 200,843 200,843 200,843 200,843 200,843 200,843 200,843 200,843 200,843 200,843 200,843 200,843 200,843 200,843 200,843 200,843 200,843 200,843 200,843 200,843 200,843 200,843 200,843 200,843 200,843 200,843 200,843 200,843 200,843 200,843 200,843 200,843 200,843 200,843 200,843 200,843 200,843 200,843 200,843 200,843 200,843 200,843 200,843 200,843 200,843 200,843 200,843 200,843 200,843 200,843 200,843 200,843 200,843 200,843 200,843 200,843 200,843 200,843 200,843 200,843 200,843 200,843 200,843 200,843 200,843 200,843 200,843 200,843 200,843 200,843 200,843 200,843 200,843 200,843 200,843 200,843 200,843 200,843 200,843 200,843 200,843 200,843 200,843 200,843 200,843 200,843 200,843 200,843 200,843 200,843 200,843 200,843 200,843 200,843 200,843 200,843 200,843 200,843 200,843 200,843 200,843 200,843 200,843 200,843 200,843 200,843 200,843 200,843 200,843 200,843 200,843 200,843 200,843 200,843 200,843 200,843 200,843 200,843 200,843 200,843 200,843 200,843 200,843 200,843 200,843 200,843 200,843 200,843 200,843 200,843 200,843 200,843 200,843 200,843 200,843 200,843 200,

		Note	2008	2007 Restated
27	EARNINGS PER SHARE - BASIC / DILUT	ED	(R	upees '000)
	Profit for the year		343,980	1,184,762
			Num	nber of shares
	Weighted average number of ordinary shares issue during the year	; in	97,900,302	97,900,302
				Restated
	Earnings per share		3.51	(Rupees) 12.10
27.1	Note that there is no dilutive effect on the bas	sic earnir	ngs per share o	f the Company.
28	CASH GENERATED FROM OPERATIONS	S		
	Profit before taxation Adjustment for:		544,822	1,744,197
	Depreciation / amortisation	8.3	203,002	185,830
	Gain on disposal of fixed assets Income on investment and deposits	23 23	(3,133) (87,416)	(7,426) (158,202)
	Expense recognised in profit or loss in respect of equity-settled share-based			
	plan - (Note 2.21)	0.5	24,761	24,831
	Finance cost Working capital changes	25 28.1	2,704 235,630	3,202 (97,343)
	The state of the s		920,370	1,695,089
28.1	Working capital changes			
	(Increase) / decrease in current assets ne	et of pro		
	Stores and spares Stock-in-trade		128 (332,692)	4,623 (107,367)
	Trade debts		(10,187)	79,925
	Loans and advances		12,053	(11,557)
	Trade deposits and short-term prepayments Other receivables		(62,797) 161,815	(38,910) (151,896)
			(231,680)	(225,182)
	Increase in current liabilities			
	Trade and other payables		<u>467,310</u> 235,630	<u>127,839</u> (97,343)
				(81,040)



496,118

2008 2007 Note ---- (Rupees '000) -----

29 **CASH AND CASH EQUIVALENTS**

Cash and cash equivalents comprise of the following items as included in the balance sheet:

Cash and bank balances 1,051,489

30 **CAPACITY**

The capacity and production of the Company's plants is indeterminable as these are multiproduct plants involving varying processes of manufacture. The Company's production was according to market demand.

31 TRANSACTIONS WITH RELATED PARTIES

The related parties of the Company comprises other related parties, employee retirement benefit plans, directors and key management personnel. Transactions with related parties essentially entail sale and purchase of goods and services and expenses charged between these companies. Transactions with related parties are as follows:

Other related parties			
Sale of goods	18	38,539	74,477
Purchase of materials		1,699,643	1,511,729
Technical service fee	19	59,593	66,117
Reimbursements from a related party on acco	ount of:		
Selling and distribution expenses	21	31,698	25,375
Administrative expenses	22	6,941	8,383
Interest income earned	23.1	4,366	3,882
Charge/(reversal) in respect of staff			
retirement benefit plans			
Pension Fund	20.3	756,608	(124,836)
Provident Fund	20.2	30,758	27,951
Key management personnel			
Short-term employee benefits		71,839	59,523
Post-employment benefits		4,748	6,508

- 31.1 Property, plant and equipment purchased from other related parties are disclosed in note 8.6 and disposals of property, plant and equipment to key management personnel are disclosed in note 8.4.
- 31.2 Outstanding balances in respect of related party sales and purchases, reimbursements and staff retirement benefits are included in notes 6, 12, 15 and 20.

- 31.3 Key management personnel are those persons having authority and responsibility for planning, directing and controlling the activities of the entity directly or indirectly. The Company considers all members of their executive management team, including the chief executive and directors, to be key management personnel. Outstanding balances of loans and advances to key management personnel are disclosed in note 9 and note 13.
- 31.4 Transactions and outstanding balances in respect of the Workers' Profit Participation Fund are disclosed in note 6.3.

32 REMUNERATION OF CHIEF EXECUTIVE, DIRECTORS AND EXECUTIVES

The aggregate amounts charged in the financial statements for the year in respect of remuneration, including all benefits to the chief executive, directors and executives of the Company were as follows:

_		2008			2007	
_	Chief	Directors	Executives	Chief	Directors	Executives
	Executive			Executive		
			(Rupees	'000)		
Short-term employee benefits						
Managerial remuneration	16,137	12,281	132,189	10,961	12,394	113,172
Leave passage / encashment	370	300	8,589	126	729	3,268
Medical expenses	16	52	4,197	91	144	2,664
Rent/utility/maintenance/furnishing	-	95	483	30	120	460
_	16,523	12,728	145,458	11,208	13,387	119,564
Post-employment benefits						
Retirement benefits	1,110	1,010	10,103	838	1,449	13,640
_	17,633	13,738	155,561	12,046	14,836	133,204
Number of persons (At November 30)	1	2*	80	1	2*	68

^{*}Includes 1 alternate Director

- 32.1 In addition, Rs 24.761 million (2007: Rs 24.831 million) has been charged in the Profit and Loss account in respect of share-based payments to Chief Executive, Directors and certain executives of the Company as mentioned in note 2.21.
- 32.2 Directors and certain other executives are provided with free use of Company maintained cars, club membership and telephone facilities as per terms of employment.
- 32.3 The aggregate amount charged in these financial statements for fees to non-executive Directors is Rs 360,000 (2007: Rs 380,000).



33 SEGMENT WISE OPERATING RESULTS

		200	8		2007-Restated			
	Pharma- ceutical	Nutritional	Others	Total	Pharma- ceutical	Nutritional	Others	Total
				(Rupees				
Sales Less: Sales returns and discounts Less: Sales tax and excise duty	5,724,815 107,745		618,284 22,985 46,344	7,347,483 154,243 134,229	5,375,696 90,568 -		462,169 20,525 49,944	6,800,518 129,801 124,346
Sales - net Service fee for toll manufacturing	5,617,070 30,152		548,955	7,059,011 30,152	5,285,128 38,083		391,700	6,546,371 38,083
Cost of goods sold and services - note 33.3	5,647,222 3,895,490		548,955 387,825	7,089,163 4,991,510	5,323,211 3,017,588	869,543 582,626		6,584,454 3,856,736
Gross profit	1,751,732	184,791	161,130	2,097,653	2,305,623	286,917	135,178	2,727,718
Selling and distribution expenses - note 33.4 Administrative expenses - note 33.5	1,024,520 222,245		100,602 13,214	1,334,884 255,737	620,249 105,460		68,750 5,773	850,376 123,478
	1,246,765	230,040	113,816	1,590,621	725,709	173,622	74,523	973,854
Segment result	504,967	(45,249)	47,314	507,032	1,579,914	113,295	60,655	1,753,864
Unallocated corporate expenses								
Other operating income Other operating charges				105,545 65,051				173,394 179,859
Operating profit			-	547,526			-	1,747,399
Other Information								
Segment assets employed	3,026,674	185,261	301,475	3,513,410	2,452,685	295,259	300,991	3,048,935
Unallocated corporate assets				1,502,479				1,632,433
Total assets			=	5,015,889				4,681,368
Segment liabilities	991,034	2,425	7,013	1,000,472	538,794	118,706	19,560	677,060
Unallocated corporate liabilities				346,299				315,035
Total liabilities			-	1,346,771			-	992,095
Capital expenditure during the year	223,530	8,437	23,446	255,413	196,593	5,311	71,998	273,902
Unallocated corporate capital expenditure				-				-
Total capital expenditure			-	255,413			-	273,902
Depreciation / amortisation Unallocated depreciation / amortisation	157,635	5,635	39,732	203,002	146,307	5,411	34,112	185,830
Total depreciation / amortisation			-	203,002				185,830

- 33.1 Segment assets consist primarily of property, plant and equipment, trade debts and stockin-trade. Segment liabilities comprise of trade creditors and an apportionment of accrued expenses. Assets and liabilities which cannot be allocated to a particular segment on a reasonable basis are reported as unallocated corporate assets and liabilities.
- 33.2 As the operations of the Company are predominantly carried out in Pakistan, information relating to geographical segment is not considered relevant.

33.3 Segment wise cost of goods sold and services

		200	8		2007 - Restated			
	Pharma-	Nutritional	Others	Total	Pharma-	Nutritional	Others	Total
	ceutical				ceutical			
					(Rup	ees `000)		
Out and the control of the control o	07.707	50	100	00.047	00.040			00.040
Opening work-in-process	97,787	50	180	98,017	36,319		-	36,319
Raw and packing materials consumed	2,450,017	33,729	95,010	2,578,756	1,581,770		44,908	1,661,811
	2,547,804	33,779	95,190	2,676,773	1,618,089	35,133	44,908	1,698,130
Manufacturing expenses:								
Salaries, wages, allowances and								
staff welfare	866,461	20,642	25,816	912,919	356,551		6,558	374,767
Stores and spare parts consumed	39,894	1,063	1,330	42,287	43,203		808	45,448
Fuel and power	105,682	2,817	3,523	112,022	97,223	3,235	1,819	102,277
Depreciation / amortisation	111,212	2,964	3,707	117,883	102,928	3,424	1,926	108,278
Repairs and maintenance	47,586	1,268	1,586	50,440	29,122	969	545	30,636
Technical service fee	58,095	1,498	-	59,593	64,026	2,091	-	66,117
Insurance	4,812	128	160	5,100	4,304	143	81	4,528
Printing and stationery	2,087	56	70	2,213	1,647	55	31	1,733
Travelling and entertainment	5,102	136	170	5,408	3,075	102	58	3,235
Rent, rates and taxes	979	26	33	1,038	1,898	63	36	1,997
Laboratory testing supplies	10,359	276	345	10,980	11,976	398	224	12,598
Computer expenses	12,796	341	427	13,564	10,118	337	189	10,644
Postage, telephone and telegram	5,278	141	176	5,595	4,192	139	78	4,409
Others	49,411	1,367	3,583	54,361	44,607	1,523	2,033	48,163
	1,319,754	32,723	40,926	1,393,403	774,870	25,574	14,386	814,830
	3,867,558	66,502	136,116	4,070,176	2,392,959	60,707	59,294	2,512,960
Closing work-in-process	(118,175)	(3,737)	(3,607)	(125,519)	(97,787)	(50)	(180)	(98,017)
Cost of goods manufactured and services	3,749,383	62,765	132,509	3,944,657	2,295,172	60,657	59,114	2,414,943
Finished goods								
Opening stock	368,486	252,975	75,903	697,364	757,772	35,882	98,917	892,571
Purchases	350,083	667,869	310,961	1,328,913	333,130	739,062	174,394	1,246,586
	4,467,952	983,609	519,373	5,970,934	3,386,074	835,601	332,425	4,554,100
Closing stock	(572,462)	(275,414)	(131,548)	(979,424)	(368,486)	(252,975)	(75,903)	(697,364)
	3,895,490	708.195	387,825	4,991,510	3,017,588	582,626	256,522	3,856,736



33.4 Segment wise selling and distribution expenses

		2008				2007 - Restated			
	Pharma- ceutical	Nutritional	Others	Total	Pharma- ceutical	Nutritional	Others	Total	
Salaries, wages, allowances and					(Rup	pees `000)			
staff welfare	511,436	83,918	50,123	645,477	220,313	44,218	19,811	284,342	
Rent, rates and taxes	7,074	10	1,397	8,481	2,492	18	4,955	7,465	
Repairs and maintenance	10,812	486	1,428	12,726	7,240	561	1,037	8,838	
Royalty	14,539	-	-	14,539	12,838	-	-	12,838	
Insurance	3,952	405	537	4,894	3,439	338	502	4,279	
Depreciation	36,778	2,253	34,579	73,610	33,852	2,392	30,532	66,776	
Legal, professional and other services	12,889	609	112	13,610	11,379	508	-	11,887	
Postage, telephone and telegram	10,207	1,999	1,961	14,167	9,990	1,822	1,436	13,248	
Printing and stationery	6,066	1,125	293	7,484	6,072	1,051	139	7,262	
Travelling, conveyance and entertainment	91,125	20,500	10,558	122,183	68,742	14,569	7,080	90,391	
Advertising, samples and sales promotion	181,081	63,943	23,496	268,520	154,749	64,986	21,217	240,952	
Forwarding expenses	82,227	25,437	1,965	109,629	36,213	24,456	1,415	62,084	
Electricity	6,874	605	267	7,746	6,256	487	295	7,038	
Computer expenses	9,615	209	491	10,315	10,537	1,090	679	12,306	
Training and development expenses	8,606	1,172	290	10,068	6,896	1,387	134	8,417	
Packing and miscellaneous supplies	5,852	3,707	730	10,289	8,746	1,550	578	10,874	
Others	25,387	3,384	4,073	32,844	20,495	1,944	4,315	26,754	
	1,024,520	209,762	132,300	1,366,582	620,249	161,377	94,125	875,751	
Less: Reimbursement from related party	-	-	31,698	31,698	-	-	25,375	25,375	
	1,024,520	209,762	100,602	1,334,884	620,249	161,377	68,750	850,376	

33.5 Segment wise administrative expenses

	2008				2007 - Restated			
	Pharma- ceutical	Nutritional	Others	Total	Pharma- ceutical	Nutritional	Others	Total
Salaries, wages, allowances and					(Rup	ees `000)		
staff welfare	155,155	15,221	8,469	178,845	66,122	4,234	3,657	74,013
Rent, rates and taxes	354	226	1,284	1,864	349	-	1,486	1,835
Repairs and maintenance	3,255	-	457	3,712	2,391	24	450	2,865
Insurance	1,145	19	548	1,712	998	-	323	1,321
Depreciation	9,645	418	1,446	11,509	8,929	193	1,654	10,776
Legal, professional and other services	1,629	-	-	1,629	819	500	-	1,319
Postage, telephone and telegram	3,812	251	943	5,006	2,164	116	686	2,966
Printing and stationery	1,518	8	308	1,834	1,222	1	203	1,426
Fravelling, conveyance and								
entertainment	8,035	2,830	723	11,588	4,449	549	1,341	6,339
Electricity	3,903	-	77	3,980	3,219	-	64	3,283
Computer expenses	1,983	814	1,884	4,681	1,972	22	1,301	3,295
Training and development expenses	696	5	15	716	2,646	14	40	2,700
Packing and miscellaneous supplies	1,423	183	120	1,726	863	104	641	1,608
Others	30,742	303	2,831	33,876	9,317	6,488	2,310	18,115
	223,295	20,278	19,105	262,678	105,460	12,245	14,156	131,861
Less: Reimbursement from related party	1,050	-	5,891	6,941	-	-	8,383	8,383
	222,245	20,278	13,214	255,737	105,460	12,245	5,773	123,478

34 FINANCIAL ASSETS AND LIABLITIES

34.1 Interest / mark-up rate risk exposure

				2008			
	Interest / mark-up bearing			Non-inte	erest / mark-up	bearing	
	Maturity up to	Maturity after	Sub total	Maturity up to	Maturity after	Sub total	Total
	one year	one year		one year	one year		
					(Rupees `0	00)	
Financial assets							
Loans	-	-	-	16,956	22,057	39,013	39,013
Deposits	-	-	-	72,812	4,393	77,205	77,205
Trade debts	-	-	-	139,004	-	139,004	139,004
Accrued profit		-	-	6,594	-	6,594	6,594
Other receivables	-	-	-	33,658	-	33,658	33,658
Other financial asset	-	-	-	-	-	-	-
Cash and cash equivalents	976,337	-	976,337	75,152	-	75,152	1,051,489
	976,337	-	976,337	344,176	26,450	370,626	1,346,963
Financial liabilities							
Trade and other payable	-	-	-	1,244,700	-	1,244,700	1,244,700
	976,337	-	976,337	(900,524)	26,450	(874,074)	102,263

	2007						
	Interest / mark-up bearing			Non-inte	erest / mark-up	bearing	
	Maturity up to	Maturity after	Sub total	Maturity up to	Maturity after	Sub total	Total
	one year	one year		one year	one year	•••	
					(Rupees `0	00)	
Financial assets							
Loans	-	-	-	17,787	24,327	42,114	42,114
Deposits	-	-	-	22,368	4,393	26,761	26,761
Trade debts	-	-	-	128,817	-	128,817	128,817
Accrued profit		-	-	5,576	-	5,576	5,576
Other receivables	-	-	-	190,332	-	190,332	190,332
Other financial asset	600,000	-	600,000	-	-	-	600,000
Cash and cash equivalents	440,646	-	440,646	55,472	-	55,472	496,118
	1,040,646	-	1,040,646	420,352	28,720	449,072	1,489,718
Financial liabilities							
Trade and other payable	-	-	-	672,161	-	672,161	672,161
	1,040,646	-	1,040,646	(251,809)	28,720	(223,089)	817,557



Effective interest / mark-up rate for the monetary financial assets and liabilities are as follows:

	2008 (Per	2007 cent)
Other financial asset	-	9.00
Cash and bank balances	Upto 5%	1.00 - 3.75

34.2 Fair value of financial instruments

The carrying value of all the financial instruments reflected in the financial statements are estimated to approximate their fair values.

34.3 Financial risk management

34.3.1 Credit risk

Credit risk represents the accounting loss that would be recognised at the reporting date if counterparties fail to perform as contracted. Out of the total financial assets of Rs 1,346.963 million (2007: Rs 1,489.718 million), the financial assets which are subject to credit risk are Rs 1,346.604 million (2007: Rs 1,489.372 million). The Company believes that it is not exposed to major concentration of credit risk.

34.3.2 Liquidity risk

Liquidity risk is the risk that an enterprise will encounter difficulties in raising funds to meet commitments associated with financial instruments. The Company believes that it is not exposed to any significant level of liquidity risk.

34.3.3 Currency risk

Currency risk is the risk that the value of a financial instrument will fluctuate due to changes in foreign currency exchange rates. Currency risk is generally covered through forward foreign exchange contracts.

34.3.4 Foreign exchange risk management

Foreign currency risk arises where receivables and payables exist due to transactions with foreign undertakings. Payables exposed to foreign currency risk are monitored by the management and, if necessary, are covered through forward foreign exchange contracts.

34.3.5 Interest rate risk

The Company has no interest / mark-up bearing financial liabilities as highlighted in note 34.1 and therefore is not subject to a significant level of interest rate risk.

CAPITAL RISK MANAGEMENT 35

The Company's objective when managing capital is to safeguard the Company's ability to remain as a going concern and continue to provide returns for shareholders and benefits for other stakeholders.

In order to maintain or adjust the capital structure, the Company may adjust the amount of dividends paid to shareholders or issue new shares.

The current capital structure of the company is equity based with no financing through borrowings.

36 NON - ADJUSTING EVENT AFTER THE BALANCE SHEET DATE

In their meeting held on February 4, 2009, the Board of Directors of the Company have proposed a final cash dividend for the year ended November 30, 2008 of Rs 3.0 per share (2007: cash dividend of Rs 3.0 per share). This is in addition to interim cash dividend of Rs 2.0 per share (2007: Rs. 15 per share). The total dividend declared during the year and dividend per share has been summarised below:

	2008 (Rupee	2007 es '000)
Cash dividend	489,502	1,762,206
	(Rup	ees)
Cash dividend per share	5.00	18.00

In addition, the Board has proposed a transfer of Rs 230 million from General Reserve to Unappropriated Profit (2007: Rs 650.000 million from Unappropriated Profit to General Reserve).

The financial statements for the year ended November 30, 2008 do not include the effect of the final cash dividend nor the effect of the proposed transfer between reserves which will be accounted for in the financial statements for the year ending November 30, 2009.

DATE OF AUTHORISATION 37

These financial statements were authorised for issue on February 4, 2009 by the Board of Directors of the Company.

Asif Jooma

Shamim Ahmed Khan Director





Pattern of Shareholding As at November 30, 2008

Size of Holdin	ng Rs. 10 Shares	Number of shareholders	Total shares held
1	100	862	37,809
101	500	708	199,578
501	1000	359	274,072
1001	5000	603	1,256,728
5001	10000	98	699,728
10001	15000	33	409,964
15001	20000	9	164,516
20001	25000	7	154,956
25001	30000	1	26,275
30001	35000	4	129,403
35001	40000	3	113,522
40001	45000	3	124,837
45001	50000	3	141,519
70001	75000	1	74,200
100001	105000	1	100,900
135001	140000	1	135,600
215001	220000	1	219,303
250001	255000	1	252,000
270001	275000	1	270,454
310001	315000	1	314,409
435001	440000	1	438,689
450001	455000	1	452,608
490001	495000	1	490,926
495001	500000	1	495,520
510001	515000	1	514,434
535001	540000	1	536,689
665001	670000	1	667,764
695001	700000	1	698,382
700001	705000	1	703,874
745001	750000	1	746,253
780001	785000	1	780,150
825001	830000	1	829,532
830001	835000	1	830,624
905001	910000	1	906,152
970001	975000	1	974,328
1240001	1245000	1	1,242,596
2560001	2565000	1	2,562,020
2670001	2675000	1	2,670,538
76000001	76300000	1	76,259,450
Total		2,719	97,900,302



Categories of Shareholders As at November 30, 2008

S. No.	Shareholders category	No. of shareholders	No. of shares	%
1	Associated Companies, Undertakings and Related Parties	3	77,189,065	78.84
2	NIT and ICP	6	5,238,599	5.35
3	Directors, CEO and their Spouses	7	351,651	0.36
4	Executives	-	-	-
5	Public Sector Companies and Corporations	1	830,624	0.85
6	Banks, Development Finance Institutions, Non-Banking Finance Institutions, Insurance Companies, Modaraba and Mutual Funds	24	2,994,036	3.06
7	Others	55	136,124	0.14
8	Individuals	2,623	11,160,203	11.40
	TOTAL	2,719	97,900,302	100.00

List of Associated Companies and Undertakings

S.No.	NAME	HOLDING
1	ABBOTT ASIA INVESTMENTS LIMITED	76,259,450
2	TRUSTEES OF ABBOTT LAB PAK STAFF PENSION FUND	438,689
3	TRUSTEES ABBOTT LAB (PAK) LTD. STAFF PROVIDENT FUND	490,926
	TOTAL	77,189,065

List of NIT and ICP

S.No.	NAME	HOLDING
1	NATIONAL BANK OF PAKISTAN (TRUSTEE DEPT.)	100
2	INVESTMENT CORPORATION OF PAKISTAN	2,901
3	N. B. P. TRUSTEE DEPARTMENT	880
4	INVESTMENT CORPORATION OF PAKISTAN	2,160
5	NATIONAL BANK OF PAKISTAN (TRUSTEE DEPT.)	2,670,538
6	N. B. P. TRUSTEE - NI(U) T (LOC) FUND	2,562,020
	TOTAL	5,238,599

List of Directors

2.5(5) 2.105(5) 5		
S.No.	NAME	HOLDING
1	MR. IMRAN A. HALAI	314,409
2	MR. ASIF JOOMA	1
3	MR. THOMAS C. FREYMAN	1
4	MR. MUNIR AHMED SHAIKH	1
5	MR. KAMRAN Y. MIRZA	36,098
6	MR. SHAMIM AHMED KHAN	1,140
7	MR. ANGELO KONDES	1
	TOTAL	351,651

Public Sector Companies and Corporations

S.No.	NAME	HOLDING
1	STATE LIFE INSURANCE CORPORATION OF PAKISTAN	830,624
	TOTAL	830,624



Banks, Development Finance Institutions, Non-Banking Finance Institutions, Insurance Companies, Modarabas and Mutual Funds

S.No.	NAME	HOLDING
1	GOLDEN ARROW SELECTED STOCK	48
2	UNITED INSURANCE CO. OF PAK LIMITED	2
3	FIRST HABIB MODARABA	564
4	IDBP (ICP UNIT)	5,431
5	PREMIER INSURANCE LIMITED	10,000
6	N.I.B. BANK LIMITED	906,152
7	FIRST PRUDENTIAL MODARABA	7,560
8	ADAMJEE INSURANCE COMPANY LIMITED	1,242,596
9	FIRST PAK MODARABA	440
10	HABIB INSURANCE CO. LIMITED	252,000
11	FIRST CONSTELLATION MODARABA	10,100
12	ATLAS INSURANCE LIMITED	41,781
13	BANK ALFALAH LIMITED	1,300
14	MCB BANK LIMITED - TREASURY	135,600
15	THE UNITED INSURANCE COMPANY OF PAK LIMITED	14
16	ASIAN STOCK FUND LIMITED	45,900
17	CDC - TRUSTEE AKD INDEX TRACKER FUND	9,564
18	SAFEWAY MUTUAL FUND LIMITED	100,900
19	ARIF HABIB BANK LIMITED	1,600
20	B.R.R. GUARDIAN MODARABA	39,584
21	FIRST DAWOOD INVESTMENT BANK LIMITED	50,000
22	CDC - TRUSTEE HBL - STOCK FUND	74,200
23	CDC - TRUSTEE HBL - MULTI ASSET FUND	33,700
24	B.R.R. GUARDIAN MODARABA	25,000
	TOTAL	2,994,036



Notice of Annual General Meeting

NOTICE is hereby given that the 60th Annual General Meeting of the Company be convened and held on Thursday, 26th March 2009 at 3.30 p.m. in the Banquet Hall, Beach Luxury Hotel, Moulvi Tamizuddin Khan Road, Karachi, to transact the following business:

ORDINARY BUSINESS

- 1. To receive, consider and adopt the Audited Accounts together with the Directors and Auditors' Reports thereon for the year ended November 30th, 2008.
- 2. To declare a cash dividend.
- 3. To appoint the Auditors of the Company up to the next Annual General Meeting and to authorize the Directors to fix their remuneration.

By Order of the Board

Malik Saadatullah Company Secretary

Karachi: Dated this 4th day of February 2009



Notes:

- The Share Transfer books of the Company will remain closed from Wednesday, March 18th, 2009 to Wednesday, March 25th, 2009 (both days inclusive). Transfer received in order by our Shares Registrar, FAMCO Associates (Pvt) Limited (Formerly Ferguson Associates (Pvt) Limited), State Life Building No. 2-A, 4th Floor, I.I. Chundrigar Road, Karachi-74000 at the close of business on Tuesday, March 17th, 2009 will be considered in time for entitlement of cash dividend.
- A member of the Company entitled to attend the vote at the meeting may appoint a proxy to attend, speak and vote instead of him/her. Proxies must be deposited at the Company's registered office not less than 48 hours before the time of holding the meeting. A proxy need, not be a member of the Company. The proxy shall produce his/her original NIC or Passport to prove his/her identity.
- Attested copies of NIC or Passport of the Beneficial Owner of the shares of the Company in the Central Depository System of the Central Depository Company (CDC) and the proxy, entitled to attend and vote at the meeting, shall be furnished with the proxy form to the Company.
- The Beneficial owner of the shares of the Company in the Central Depository System of the CDC of his/her proxy entitled to attend and vote at this meeting, shall produce his/her original NIC or Passport to prove his/her identity.
- In case of corporate entity, the Board of Directors' resolution/power of attorney with specimen signature of the nominee shall be submitted with the proxy form to the Company, and the same shall be produced in original at the time of the meeting to authenticate the identity.
- 6. Shareholders are requested to notify the Company of any change in their addresses, if any immediately.
- 7. Members who have not yet submitted photocopy of their computerized national identity cards to the Company are requested to send the same at the earliest.
- 8. Form of proxy is attached in the Annual Report.
- CDC Account Holders will further have to follow the under mentioned guidelines as laid down in Circular 1 dated January 26, 2000 issued by the Securities and Exchange Commission of Pakistan.
- For Attending the Meeting:
 - (i) In case of individuals, the account holder or sub-account holder and/or the person whose securities are in group account and their registration details are uploaded as per the Regulations, shall authenticate his/her identity by showing his/her original National Identity Card (NIC) or original passport at the time of attending the meeting.
 - (ii) In case of corporate entity, the Board of Directors' resolution/ power of attorney with specimen signature of the nominee shall be produced (unless it has been provided earlier) at the time of the Meeting.
- B. For Appointing Proxies:
 - (i) In case of individuals, the account holder or sub-account holder and/or the person whose securities are in group account and their registration details are uploaded as per the Regulations, shall submit the proxy form as per the above requirement.
 - (ii) The proxy form shall be witnessed by two persons whose names, addresses and NIC numbers shall be mentioned on the form.
 - (iii) Attested copies of NIC or the passport of the beneficial owners and of the Proxy shall be furnished with the proxy form.
 - (iv) The Proxy shall produce his/her original NIC or original passport at the time of the Meeting.
 - (v) In case of corporate entity, the Board of Directors' resolution/power of attorney with specimen signature shall be submitted (unless it has been provided earlier) along with proxy form to the Company.



2008
Annual Report Abbott Pakistan

Product Portfolio



Pharmaceutical products





General health care products



Nutritional products



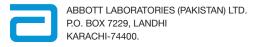


Diagnostic products



Diabetes care products





PROXY FORM

I/We			
of			
AND HOLDER OF	Ordinary share	of ABBOTT LABORATORIES (PAKISTA s as per Share Register Folio No and Sub Account No	and/or
appoint			1101009
	(Na	ame)	
of			
or failing him			
	(Na	ame)	
of			
	•	r behalf, at the 60th Annual General Mo 19 at 3:30 p.m and at any adjournment	-
As witnessed given unde	r my/our hand(s)	day of 2009.	
1. Witness: Signature			
Name ————————————————————————————————————		Affix Revenue stamps of Rs. 5/-	
2. Witness: Signature			
Maria		Signature of Member	
NIC No.		Shareholder's Folio No	-
Address		CDC A/c No	
		NIC No	

Notes:

- Proxies, in order to be effective, must be received by the Company Secretary, Abbott Laboratories (Pakistan) Limited P.O. Box 7229, Landhi, Karachi, not later than 48 hours before the time for holding the meeting and must be duly stamped, signed and witnessed.
- 2. Attested copies of NIC or Passport of the Beneficial Owner of the shares of the Company in the Central Depository System of the Central Depository Company (CDC) and the proxy, entitled to attend and vote at this meeting, shall be furnished with the proxy form to the Company.
- 3. The Beneficial Owner of share of the Company in the Central Depository System of the Central Depository Company (CDC) of his/her proxy entitled to attend and vote at this meeting, shall produce his/her original NIC or Passport to prove his/her identity.
- 4. In case of corporate entity, the Board of Directors' resolution/power of attorney with specimen signature of the nominees shall be submitted with the proxy form to the Company and the same shall be produced in original at the time of the meeting to authenticate the identity.





ABBOTT LABORATORIES (PAKISTAN) LIMITED

P.O. Box 7229, Karachi-74400

Tel: (92-21) 111 Abbott (111-222-688)

Fax: (92-21) 5001903 URL: www.abbott.com.pk

